HIGHLIGHTS OF PRESCRIBING INFORMATION

These highlights do not include all the information needed to use ODEFSEY safely and effectively. See full prescribing information for ODEFSEY.

ODEFSEY[®] (emtricitabine, rilpivirine, and tenofovir alafenamide) tablets, for oral use Initial U.S. Approval: 2016

WARNING: POST TREATMENT ACUTE EXACERBATION OF HEPATITIS B

See full prescribing information for complete boxed warning. Severe acute exacerbations of hepatitis B have been reported in patients with HIV-1 and HBV who have discontinued products containing emtricitabine (FTC) and/or tenofovir disoproxil fumarate (TDF), and may occur with discontinuation of ODEFSEY. Hepatic function should be monitored closely in these patients. If appropriate, antihepatitis B therapy may be warranted. (5.1)

RECENT MAJOR CHANGES	
Indications and Usage (1)	02/2025
Dosage and Administration (2.2)	02/2025

------INDICATIONS AND USAGE-------ODEFSEY is a three-drug combination of emtricitabine (FTC) and tenofovir alafenamide (TAF), both HIV nucleoside analog reverse transcriptase inhibitors (NRTIs), and rilpivirine (RPV), a non-nucleoside reverse transcriptase inhibitor (NNRTI), and is indicated as a complete regimen for the treatment of HIV-1 infection in adult and pediatric patients weighing at least 25kg:

- as initial therapy in those with no antiretroviral treatment history with HIV-1 RNA less than or equal to 100,000 copies/mL; or
- to replace a stable antiretroviral regimen in those who are virologically-suppressed (HIV-1 RNA less than 50 copies/mL) for at least 6 months with no history of treatment failure and no known substitutions associated with resistance to the individual components of ODEFSEY. (1)

Limitations of Use:

 More rilpivirine-treated participants with HIV-1 RNA greater than 100,000 copies/mL at the start of therapy experienced virologic failure (HIV-1 RNA ≥ 50 copies/mL) compared to rilpivirine-treated participants with HIV-1 RNA less than or equal to 100,000 copies/mL. (14.2,14.3)

----DOSAGE AND ADMINISTRATION------

- Testing: Prior to or when initiating ODEFSEY, test for hepatitis B virus infection. Prior to or when initiating ODEFSEY, and during treatment on a clinically appropriate schedule, assess serum creatinine, estimated creatinine clearance, urine glucose, and urine protein in all patients. In patients with chronic kidney disease, also assess serum phosphorus (2.1)
- Recommended dosage: one tablet taken orally once daily with a meal. (2.2)
- For pregnant patients who are already on ODEFSEY prior to pregnancy and who are virologically suppressed (HIV-1 RNA less than 50 copies per mL), one tablet taken once daily may be continued. Lower exposures of rilpivirine were observed during pregnancy, therefore viral load should be monitored closely. (2.3)
- Renal impairment: ODEFSEY is not recommended in patients with estimated creatinine clearance of 15 to below 30 mL per minute, or below 15 mL per minute who are not receiving chronic hemodialysis. (2.4)

----- DOSAGE FORMS AND STRENGTHS ---

Tablets: 200 mg of FTC, 25 mg of RPV and 25 mg of TAF. (3)

-----CONTRAINDICATIONS------

ODEFSEY is contraindicated when coadministered with drugs where significant decreases in RPV plasma concentrations may occur, which may result in loss of virologic response and possible resistance and cross-resistance. (4)

------ WARNINGS AND PRECAUTIONS ------

- Skin and Hypersensitivity Reactions: Severe skin and hypersensitivity reactions have been reported during postmarketing experience with RPV-containing regimens, including cases of Drug Reaction with Eosinophilia and Systemic Symptoms (DRESS). Immediately discontinue treatment if hypersensitivity or rash with systemic symptoms or elevations in hepatic serum biochemistries develops and closely monitor clinical status, including hepatic serum biochemistries. (5.2)
- Hepatotoxicity: Hepatic adverse events have been reported in patients receiving an RPV-containing regimen. Monitor liverassociated tests before and during treatment with ODEFSEY in patients with underlying hepatic disease or marked elevations in liver-associated tests. Also consider monitoring liver-associated tests in patients without risk factors. (5.3)
- Depressive disorders: Severe depressive disorders have been reported. Immediate medical evaluation is recommended for severe depressive disorders. (5.4)
- New onset or worsening renal impairment: Assessment of serum creatinine, estimated creatinine clearance, urine glucose, and urine protein when initiating ODEFSEY and during therapy on a clinically appropriate schedule in all patients. Also assess serum phosphorus in patients with chronic kidney disease. (5.5)
- Concomitant use of ODEFSEY with drugs with a known risk to prolong the QTc interval of the electrocardiogram may increase the risk of Torsade de Pointes. (5.6)
- Lactic acidosis/severe hepatomegaly with steatosis: Discontinue treatment in patients who develop symptoms or laboratory findings suggestive of lactic acidosis or pronounced hepatotoxicity. (5.7)
- Immune reconstitution syndrome: May necessitate further evaluation and treatment. (5.8)

----- ADVERSE REACTIONS ----

Most common adverse reactions (incidence greater than or equal to 2%, all grades) are headache and sleep disturbances. (6.1)

To report SUSPECTED ADVERSE REACTIONS, contact Gilead Sciences, Inc. at 1-800-GILEAD-5 or FDA at 1-800-FDA-1088 or www.fda.gov/medwatch.

-----DRUG INTERACTIONS------

- ODEFSEY is a complete regimen for the treatment of HIV-1 infection; therefore, coadministration with other antiretroviral medications for the treatment of HIV-1 infection is not recommended. (7.1)
- Consult the Full Prescribing Information prior to and during treatment for important drug interactions. (4, 5.6, 7)

----- USE IN SPECIFIC POPULATIONS -----

- Pregnancy: Total rilpivirine exposures were generally lower during pregnancy compared to the postpartum period. (2.3, 8.1, 12.3).
- Pediatrics: Not recommended for patients weighing less than 25 kg. (8.4)

See 17 for PATIENT COUNSELING INFORMATION and FDA-approved patient labeling.

Revised: 02/2025

FULL PRESCRIBING INFORMATION: CONTENTS*

WARNING: POST TREATMENT ACUTE EXACERBATION OF **HEPATITIS B**

1 INDICATIONS AND USAGE 2 DOSAGE AND ADMINISTRATION

- 2.1 Testing Prior to Initiation and During Treatment with ODEFSEY
- 2.2 Recommended Dosage in Adult and Pediatric Patients Weighing at Least 25 kg
- 2.3 Recommended Dosage During Pregnancy
- 2.4 Not Recommended in Patients with Severe Renal Impairment
- **3 DOSAGE FORMS AND STRENGTHS**

4 CONTRAINDICATIONS

5 WARNINGS AND PRECAUTIONS

- 5.1 Severe Acute Exacerbation of Hepatitis B in Patients with HIV-1 and HBV
- 5.2 Skin and Hypersensitivity Reactions
- 5.3 Hepatotoxicity
- 5.4 Depressive Disorders
- 5.5 New Onset or Worsening Renal Impairment
- 5.6 Risk of Adverse Reactions or Loss of Virologic Response Due to **Drug Interactions**
- 5.7 Lactic Acidosis/Severe Hepatomegaly with Steatosis
- 5.8 Immune Reconstitution Syndrome

6 ADVERSE REACTIONS

- 6.1 Clinical Trials Experience
- 6.2 Postmarketing Experience

7 DRUG INTERACTIONS

- 7.1 Not Recommended with Other Antiretroviral Medications
- 7.2 Drugs Inducing or Inhibiting CYP3A Enzymes
- 7.3 Drugs Inducing or Inhibiting P-glycoprotein
- 7.4 Drugs Increasing Gastric pH
- 7.5 QT Prolonging Drugs

- 7.6 Drugs Affecting Renal Function
- 7.7 Significant Drug Interactions
- 7.8 Drugs Without Clinically Significant Interactions with ODEFSEY

8 USE IN SPECIFIC POPULATIONS

- 8.1 Pregnancy
- 8.2 Lactation
- 8.4 Pediatric Use
- 8.5 Geriatric Use
- 8.6 Renal Impairment
- 8.7 Hepatic Impairment 10 OVERDÓSAGE

11 DESCRIPTION

12 CLINICAL PHARMACOLOGY

- 12.1 Mechanism of Action
 - 12.2 Pharmacodynamics
 - 12.3 Pharmacokinetics
 - 12.4 Microbiology

13 NONCLINICAL TOXICOLOGY

13.1 Carcinogenesis. Mutagenesis. Impairment of Fertility 13.2 Animal Toxicology and/or Pharmacology

14 CLINICAL STUDIES

- 14.1 Clinical Trial Results in HIV-1 Virologically-Suppressed Participants Who Switched to ODEFSEY
- 14.2 Clinical Trial Results for Adult Participants with no Antiretroviral Treatment History and Adults with Renal Impairment for Components of **ÓDEFSEY**
- 14.3 Clinical Trial Results for Pediatric Participants Aged 12 to Less than 18 Years Old with no Antiretroviral Treatment History for Components of ODEFSEY

16 HOW SUPPLIED/STORAGE AND HANDLING

- **17 PATIENT COUNSELING INFORMATION**
- Sections or subsections omitted from the full prescribing information are not listed.

FULL PRESCRIBING INFORMATION

WARNING: POST TREATMENT ACUTE EXACERBATION OF HEPATITIS B

Severe acute exacerbations of hepatitis B have been reported in patients with HIV-1 and HBV who have discontinued products containing emtricitabine (FTC) and/or tenofovir disoproxil fumarate (TDF), and may occur with discontinuation of ODEFSEY.

Hepatic function should be monitored closely with both clinical and laboratory follow-up for at least several months in patients with HIV-1 and HBV who discontinue ODEFSEY. If appropriate, anti-hepatitis B therapy may be warranted [see Warnings and Precautions (5.1)].

1 INDICATIONS AND USAGE

ODEFSEY is indicated as a complete regimen for the treatment of HIV-1 infection in adult and pediatric patients weighing at least 25 kg:

- as initial therapy in those with no antiretroviral treatment history with HIV-1 RNA less than or equal to 100,000 copies/mL or
- to replace a stable antiretroviral regimen in those who are virologically-suppressed (HIV-1 RNA less than 50 copies/mL) for at least 6 months with no history of treatment failure and no known substitutions associated with resistance to the individual components of ODEFSEY [see Microbiology (12.4) and Clinical Studies (14)].

Limitations of Use:

 More rilpivirine-treated participants with no antiretroviral treatment history with HIV-1 RNA greater than 100,000 copies/mL at the start of therapy experienced virologic failure (HIV-1 RNA ≥ 50 copies/mL) compared to rilpivirine-treated participants with HIV-1 RNA less than or equal to 100,000 copies/mL [see Clinical Studies (14.2, 14.3)].

2 DOSAGE AND ADMINISTRATION

2.1 Testing Prior to Initiation and During Treatment with ODEFSEY

Prior to or when initiating ODEFSEY, test patients for hepatitis B virus infection [see *Warnings and Precautions (5.1)*].

Prior to or when initiating ODEFSEY, and during treatment with ODEFSEY, on a clinically appropriate schedule, assess serum creatinine, estimated creatinine clearance, urine glucose, and urine protein in all patients. In patients with chronic kidney disease, also assess serum phosphorus [see Warnings and Precautions (5.5)].

2.2 Recommended Dosage in Adult and Pediatric Patients Weighing at Least 25 kg

ODEFSEY is a three-drug fixed dose combination product containing 200 mg of emtricitabine (FTC), 25 mg of rilpivirine (RPV), and 25 mg of tenofovir alafenamide (TAF). The recommended dosage of ODEFSEY is one tablet taken orally once daily with a meal in adults and pediatric patients with body weight at least 25 kg and creatinine clearance greater than or equal to 30 mL per minute [see Use in Specific Populations (8.6) and Clinical Pharmacology (12.3)].

2.3 Recommended Dosage During Pregnancy

For pregnant patients who are already on ODEFSEY prior to pregnancy and are virologically suppressed (HIV-1 RNA less than 50 copies per mL), one tablet of ODEFSEY taken once daily may be continued. Lower exposures of rilpivirine, a component of ODEFSEY, were observed during pregnancy, therefore viral load should be monitored closely [see Use in Specific Populations (8.1) and Clinical Pharmacology (12.3)].

2.4 Not Recommended in Patients with Severe Renal Impairment

ODEFSEY is not recommended in patients with:

- severe renal impairment (estimated creatinine clearance of 15 to below 30 mL per minute); or
- end stage renal disease (ESRD; estimated creatinine clearance below 15 mL per minute) who are not receiving chronic hemodialysis [see Dosage and Administration (2.2), Warnings and Precautions (5.5), and Use in Specific Populations (8.6)].

3 DOSAGE FORMS AND STRENGTHS

Each ODEFSEY tablet contains 200 mg of emtricitabine (FTC), 25 mg of rilpivirine (RPV) (equivalent to 27.5 mg of rilpivirine hydrochloride), and 25 mg of tenofovir alafenamide (TAF) (equivalent to 28 mg of tenofovir alafenamide fumarate).

The tablets are gray, capsule-shaped, film-coated and debossed with "GSI" on one side and "255" on the other side.

4 CONTRAINDICATIONS

ODEFSEY is contraindicated when coadministered with the following drugs; coadministration may result in loss of virologic response and possible resistance to ODEFSEY or to the class of NNRTIS [see Warnings and Precautions (5.6), Drug Interactions (7) and Clinical Pharmacology (12.3)]:

- Anticonvulsants: carbamazepine, oxcarbazepine, phenobarbital, phenytoin
- Antimycobacterials: rifampin, rifapentine

- Glucocorticoid (systemic): dexamethasone (more than a single-dose)
- Herbal Products: St. John's wort (Hypericum perforatum)
- Proton Pump Inhibitors: e.g., dexlansoprazole, esomeprazole, lansoprazole, omeprazole, pantoprazole, rabeprazole

5 WARNINGS AND PRECAUTIONS

5.1 Severe Acute Exacerbation of Hepatitis B in Patients with HIV-1 and HBV

Test patients with HIV-1 for the presence of hepatitis B virus (HBV) before or when initiating antiretroviral therapy [see Dosage and Administration (2.1)].

Severe acute exacerbations of hepatitis B (e.g., liver decompensation and liver failure) have been reported in patients with HIV-1 and HBV who have discontinued products containing FTC and/or TDF, and may occur with discontinuation of ODEFSEY. Patients with HIV-1 and HBV who discontinue ODEFSEY should be closely monitored with both clinical and laboratory follow-up for at least several months after stopping treatment with ODEFSEY. If appropriate, anti-hepatitis B therapy may be warranted, especially in patients with advanced liver disease or cirrhosis, since post treatment exacerbation of hepatitis may lead to hepatic decompensation and liver failure.

5.2 Skin and Hypersensitivity Reactions

Severe skin and hypersensitivity reactions, including cases of Drug Reaction with Eosinophilia and Systemic Symptoms (DRESS), have been reported during postmarketing experience with RPV-containing regimens. While some skin reactions were accompanied by constitutional symptoms such as fever, other skin reactions were associated with organ dysfunction, including elevations in hepatic serum biochemistries. During Phase 3 clinical trials of RPV, treatment-related rashes with at least Grade 2 severity were reported in 1% of participants. Overall, most rashes were Grade 1 or 2 and occurred in the first four to six weeks of therapy [see Adverse Reactions (6.2)].

Discontinue ODEFSEY immediately if signs or symptoms of severe skin or hypersensitivity reactions develop, including but not limited to, severe rash or rash accompanied by fever, blisters, mucosal involvement, conjunctivitis, facial edema, angioedema, hepatitis, or eosinophilia. Clinical status including laboratory parameters should be monitored and appropriate therapy should be initiated.

5.3 Hepatotoxicity

Hepatic adverse events have been reported in patients receiving an RPV-containing regimen. Patients with underlying hepatitis B or C virus infection, or marked elevations in liver-associated tests prior to treatment, may be at increased risk for worsening or development of liver-associated test elevations with use of ODEFSEY. A few cases of hepatic toxicity have been reported in adult patients receiving an RPV-containing regimen

who had no preexisting hepatic disease or other identifiable risk factors. Appropriate laboratory testing prior to initiating therapy and monitoring for hepatotoxicity during therapy with ODEFSEY is recommended in patients with underlying hepatic disease such as hepatitis B or C, or in patients with marked elevations in liver-associated tests prior to treatment initiation. Liver-associated test monitoring should also be considered for patients without preexisting hepatic dysfunction or other risk factors.

5.4 Depressive Disorders

Depressive disorders (including depressed mood, depression, dysphoria, major depression, mood altered, negative thoughts, suicide attempt, suicidal ideation) have been reported with RPV. Promptly evaluate patients with severe depressive symptoms to assess whether the symptoms are related to ODEFSEY, and to determine whether the risks of continued therapy outweigh the benefits.

In Phase 3 trials of RPV in adult participants (N=1368) through 96 weeks, the incidence of depressive disorders (regardless of causality, severity) reported among RPV-treated participants (n=686) was 9%. Most events were mild or moderate in severity. In RPV-treated participants, the incidence of Grades 3 and 4 depressive disorders (regardless of causality) was 1%, the incidence of discontinuation due to depressive disorders was 1%, and suicidal ideation and suicide attempt was reported in 4 and 2 participants, respectively.

During the Phase 2 trial in RPV-treated pediatric participants 12 to less than 18 years of age (N=36), the incidence of depressive disorders (regardless of causality, severity) was 19% (7/36) through 48 weeks. Most events were mild or moderate in severity. The incidence of Grades 3 and 4 depressive disorders (regardless of causality) was 6% (2/36). None of the participants discontinued due to depressive disorders. Suicidal ideation and suicide attempt were reported in 1 participant.

5.5 New Onset or Worsening Renal Impairment

Postmarketing case of renal impairment, including acute renal failure, proximal renal tubulopathy (PRT), and Fanconi syndrome have been reported with TAF-containing products; while most of these cases were characterized by potential confounders that may have contributed to the reported renal events, it is also possible these factors may have predisposed patients to tenofovir-related adverse events [see Adverse Reactions (6.1, 6.2)]. ODEFSEY is not recommended in patients with estimated creatinine clearance of 15 to below 30 mL per minute, or in patients with estimated creatinine clearance below 15 mL per minute who are not receiving chronic hemodialysis.

Patients taking tenofovir prodrugs who have impaired renal function and those taking nephrotoxic agents, including nonsteroidal anti-inflammatory drugs are at increased risk of developing renal-related adverse reactions.

Prior to or when initiating ODEFSEY, and during treatment with ODEFSEY, on a clinically appropriate schedule, assess serum creatinine, estimated creatinine clearance, urine glucose and urine protein in all patients. In patients with chronic kidney disease, also

assess serum phosphorus. Discontinue ODEFSEY in patients who develop clinically significant decreases in renal function or evidence of Fanconi syndrome.

5.6 Risk of Adverse Reactions or Loss of Virologic Response Due to Drug Interactions

The concomitant use of ODEFSEY and other drugs may result in potentially significant drug interactions, some of which may lead to [see Contraindications (4), and Drug Interactions (7)]:

• Loss of therapeutic effect of ODEFSEY and possible development of resistance due to reduced exposure of RPV.

In healthy participants, higher than recommended doses of RPV (75 mg once daily and 300 mg once daily – 3 and 12 times the recommended dosages in ODEFSEY, respectively) have been shown to prolong the QTc interval of the electrocardiogram. Consider alternatives to ODEFSEY when coadministered with a drug that is known to have a risk of Torsade de Pointes [see Drug Interactions (7.2) and Clinical Pharmacology (12.2)].

See Table 3 for steps to prevent or manage these possible and known significant drug interactions, including dosing recommendations [see Contraindications (4) and Drug Interactions (7)]. Consider the potential for drug interactions prior to and during ODEFSEY therapy and review concomitant medications during ODEFSEY therapy.

5.7 Lactic Acidosis/Severe Hepatomegaly with Steatosis

Lactic acidosis and severe hepatomegaly with steatosis, including fatal cases, have been reported with the use of nucleoside analogs, including emtricitabine, a component of ODEFSEY, and tenofovir DF, another prodrug of tenofovir, alone or in combination with other antiretrovirals. Treatment with ODEFSEY should be suspended in any patient who develops clinical or laboratory findings suggestive of lactic acidosis or pronounced hepatotoxicity (which may include hepatomegaly and steatosis even in the absence of marked transaminase elevations).

5.8 Immune Reconstitution Syndrome

Immune reconstitution syndrome has been reported in patients treated with combination antiretroviral therapy, including FTC and RPV, both components of ODEFSEY. During the initial phase of combination antiretroviral treatment, patients whose immune system responds may develop an inflammatory response to indolent or residual opportunistic infections [such as *Mycobacterium avium* infection, cytomegalovirus, *Pneumocystis jirovecii* pneumonia (PCP), or tuberculosis], which may necessitate further evaluation and treatment.

Autoimmune disorders (such as Graves' disease, polymyositis, Guillain-Barré syndrome, and autoimmune hepatitis) have also been reported to occur in the setting of immune

reconstitution, however, the time to onset is more variable, and can occur many months after initiation of treatment.

6 ADVERSE REACTIONS

The following adverse reactions are discussed in other sections of the labeling:

- Severe Acute Exacerbations of Hepatitis B [see Warnings and Precautions (5.1)]
- Skin and Hypersensitivity Reactions [see Warnings and Precautions (5.2)]
- Hepatotoxicity [see Warnings and Precautions (5.3)]
- Depressive Disorders [see Warnings and Precautions (5.4)]
- New Onset or Worsening Renal Impairment [see Warnings and Precautions (5.5)]
- Lactic Acidosis/Severe Hepatomegaly with Steatosis [see Warnings and Precautions (5.7)]
- Immune Reconstitution Syndrome [see Warnings and Precautions (5.8)]

6.1 Clinical Trials Experience

Because clinical trials are conducted under widely varying conditions, adverse reaction rates observed in the clinical trials of a drug (or a drug given in various combinations with other concomitant therapy) cannot be directly compared to rates in the clinical trials of another drug (or drug given in the same or different combination therapy) and may not reflect the rates observed in practice.

Adverse Reactions in Clinical Trials of ODEFSEY in Virologically-Suppressed Adult Participants with HIV-1

The safety of ODEFSEY in virologically-suppressed adults is based on Week 48 data from two randomized, double-blinded, active-controlled clinical trials, 1160 and 1216, that enrolled 1505 adult participants with HIV-1 who were virologically-suppressed for at least 6 months. Both trials were designed to compare switching to ODEFSEY to maintaining efavirenz/emtricitabine/tenofovir disoproxil fumarate (EFV/FTC/TDF) or emtricitabine/rilpivirine/tenofovir disoproxil fumarate (FTC/RPV/TDF) in Trials 1160 and 1216, respectively. A total of 754 participants received one tablet of ODEFSEY daily [see *Clinical Studies (14.1)*].

The most common adverse reactions (all Grades) reported in at least 2% of participants in the ODEFSEY group across Trials 1216 and 1160 were headache and sleep disturbances (Table 1). Over 98% of the adverse reactions in the ODEFSEY group were of mild to moderate intensity. The proportion of participants who discontinued treatment with ODEFSEY due to adverse events, regardless of severity, was 2% compared to 1% for FTC/RPV/TDF and 2% for EFV/FTC/TDF.

Table 1 Adverse Reactions^a (All Grades) Reported in ≥1% of Virologically-Suppressed Adults with HIV-1 in Trial 1160 or Trial 1216 (Week 48 analysis)

Adverse Reaction	Trial 1160		Tria	al 1216
	ODEFSEY (N=438)	EFV/FTC/TDF (N=437) ^b	ODEFSEY (N=316)	FTC/RPV/TDF (N=313) ^b
Headache	2%	1%	0	1%
Sleep	2%	1%	0	<1%
Disturbances				
Flatulence	1%	<1%	<1%	1%
Abnormal	1%	1%	0	2%
Dreams				
Diarrhea	1%	3%	1%	2%
Nausea	1%	1%	1%	1%

a. Frequencies of adverse reactions are based on all adverse events attributed to study drugs by the investigator.

b. Data from Trials 1160 and 1216 do not provide an adequate basis for comparison of adverse reaction incidences between ODEFSEY and the FTC/RPV/TDF and EFV/FTC/TDF groups.

Renal Laboratory Tests

In Trial 1216, the median baseline eGFR was 104 mL per minute for participants who switched to ODEFSEY from FTC/RPV/TDF (N=316) and the mean serum creatinine decreased by 0.02 mg per dL from baseline to Week 48.

In Trial 1160, the median baseline eGFR was 110 mL per minute for participants who switched to ODEFSEY from EFV/FTC/TDF (N=438), and the mean serum creatinine increased by 0.1 mg per dL from baseline to Week 48.

Bone Mineral Density Effects

Changes in BMD from baseline to Week 48 were assessed by dual-energy X-ray absorptiometry (DXA) in Trials 1216 and 1160.

In Trial 1216, mean bone mineral density (BMD) increased in participants who switched to ODEFSEY (1.61% lumbar spine, 1.04% total hip) and remained stable or decreased in participants who remained on FTC/RPV/TDF (0.08% lumbar spine, -0.25% total hip). BMD declines of 5% or greater at the lumbar spine were experienced by 1.7% of ODEFSEY participants and 3.0% of FTC/RPV/TDF participants. BMD declines of 7% or greater at the femoral neck were experienced by 0% of ODEFSEY participants and 1.2% of FTC/RPV/TDF participants.

In Trial 1160, mean BMD increased in participants who switched to ODEFSEY (1.65% lumbar spine, 1.28% total hip) and decreased slightly in participantswho remained on EFV/FTC/TDF (-0.05% lumbar spine, -0.13% total hip). BMD declines of 5% or

greater at the lumbar spine were experienced by 2.3% of ODEFSEY participants and 4.9% of EFV/FTC/TDF participants. BMD declines of 7% or greater at the femoral neck were experienced by 1.4% of ODEFSEY participants and 3.3% of EFV/FTC/TDF participants. The long-term clinical significance of these BMD changes is not known.

Serum Lipids

Changes from baseline in total cholesterol, HDL-cholesterol, LDL-cholesterol, triglycerides, and total cholesterol to HDL ratio for Trials 1216 and 1160 are presented in Table 2.

Table 2Lipid Values, Mean Change from Baseline Reported in Participants
Receiving ODEFSEY, FTC/RPV/TDF and EFV/FTC/TDF in Trials 1216 and
1160 at 48 Weeks

		Trial 1216			Trial 1160			
	N=	FSEY 316 235]	FTC/RPV/TDF N=314 [n=245]		ODEFSEY N=438 [n=295]		EFV/FTC/TDF N=437 [n=308]	
	Baseline	Week 48	Baseline	Week 48	Baseline	Week 48	Baseline	Week 48
	mg/dL	Change ^{a,b}	mg/dL	Change ^{a,b}	mg/dL	Change ^{a,b}	mg/dL	Change ^{a,b}
Total Cholesterol (fasted)	176	+17	171	0	193	-7	192	-3
HDL- Cholesterol (fasted)	50	+3	48	0	56	-4	55	-2
LDL- Cholesterol (fasted)	111	+13	108	+1	118°	-1°	119	-1
Triglycerides (fasted)	116	+12	119	-9	139	-12	133	+3
Total Cholesterol to HDL Ratio	3.7	+0.2	3.8	+0.1	3.7	+0.2	3.8	0

a. The change from baseline is the mean of within-participant changes from baseline for participants with both baseline and Week 48 values.

b. Participants who received lipid-lowering agents during the treatment period were excluded.

c. [n=296] for ODEFSEY group in Study 1160 for LDL-Cholesterol (fasted)

Adverse Reactions in Clinical Trials of RPV-Containing Regimens in Treatment-Naïve Adult Participants with HIV-1

In pooled 96-week trials of antiretroviral treatment-naïve adult participants with HIV-1, the most common adverse reactions in participantstreated with RPV+FTC/TDF (N=550) (incidence greater than or equal to 2%, Grades 2–4) were headache, depressive disorders, and insomnia. The proportion of participants who discontinued treatment with RPV+FTC/TDF due to adverse reactions, regardless of severity, was 2%. The most common adverse reactions that led to discontinuation in this treatment group were psychiatric disorders (1.6%) and rash (0.2%). Although the safety profile was similar in virologically-suppressed adults with HIV-1 who were switched to RPV and other antiretroviral drugs, the frequency of adverse events increased by 20% (N=317).

Adrenal Function

In the pooled Phase 3 trials, at Week 96, there was an overall mean change from baseline in basal cortisol of -0.69 (-1.12, 0.27) micrograms/dL in the RPV group and of -0.02 (-0.48, 0.44) micrograms/dL in the EFV group.

In the RPV group, 43/588 (7%) of participants with a normal 250 micrograms ACTH stimulation test at baseline developed an abnormal 250 micrograms ACTH stimulation test (peak cortisol level <18.1 micrograms/dL) during the trial compared to 18/561 (3%) in the EFV group. Of the participants who developed an abnormal 250 micrograms ACTH stimulation test during the trial, 14 participants in the RPV group and 9 participants in the EFV group had an abnormal 250 micrograms ACTH stimulation test at Week 96. Overall, there were no serious adverse events, deaths, or treatment discontinuations that could clearly be attributed to adrenal insufficiency. The clinical significance of the higher abnormal rate of 250 micrograms ACTH stimulation tests in the RPV group is not known.

Adverse Reactions in Clinical Trials of FTC+TAF with EVG+COBI in Treatment-Naïve Adult Participants with HIV-1

In pooled 48-week trials of antiretroviral treatment-naïve adult participants with HIV-1, the most common adverse reaction in participants treated with FTC+TAF with EVG+COBI (N=866) (incidence greater than or equal to 10%, all grades) was nausea (10%). In this treatment group, 0.9% of participants discontinued FTC+TAF with EVG+COBI due to adverse event [see Clinical Studies (14)]. Antiretroviral treatment-naïve adult participants treated with FTC+TAF with EVG+COBI experienced mean increases of 30 mg/dL of total cholesterol, 15 mg/dL of LDL cholesterol, 7 mg/dL of HDL cholesterol and 29 mg/dL of triglycerides after 48 weeks of use.

Renal Laboratory Tests

In two 48-week trials in antiretroviral treatment-naïve adults with HIV-1 treated with FTC+TAF with elvitegravir (EVG) plus cobicistat (COBI) (N=866) with a median baseline

eGFR of 115 mL per minute, mean serum creatinine increased by 0.1 mg per dL from baseline to Week 48.

In clinical trials of FTC+TAF with EVG+COBI in treatment-naïve participants and in virologically-suppressed participants switched to FTC+TAF with EVG+COBI with estimated creatinine clearance greater than 50 mL per minute, renal serious adverse events or discontinuations due to renal adverse reactions were encountered in less than 1% of participants treated with FTC+TAF with EVG+COBI.

In a 24-week trial in adults with renal impairment (baseline eGFR 30 to 69 mL per minute) who received FTC+TAF with EVG+COBI (N=248), mean serum creatinine was 1.5 mg per dL at both baseline and Week 24. FTC+TAF with EVG+COBI was permanently discontinued due to worsening renal function in two of 80 (3%) participants.

Bone Mineral Density Effects

In the pooled analysis of two 48-week trials of antiretroviral treatment-naïve adult participants with HIV-1, bone mineral density (BMD) from baseline to Week 48 was assessed by dual-energy X-ray absorptiometry (DXA). Mean BMD decreased from baseline to Week 48 by -1.30% with FTC+TAF with EVG+COBI at the lumbar spine and -0.66% at the total hip. BMD declines of 5% or greater at the lumbar spine were experienced by 10% of FTC+TAF with EVG+COBI participants. BMD declines of 7% or greater at the femoral neck were experienced by 7% of FTC+TAF with EVG+COBI participants. The long-term clinical significance of these BMD changes is not known.

Adverse Reactions in Clinical Trials in Pediatric Participants with HIV-1

In an open-label 48-week trial (TMC278-C213 Cohort 1) of 36 antiretroviral treatment-naïve pediatric participants with HIV-1 aged 12 to less than 18 years (weighing at least 32 kg) treated with 25 mg per day of RPV and other antiretrovirals, the most common adverse reactions were headache (19%), depression (19%), somnolence (14%), nausea (11%), dizziness (8%), abdominal pain (8%), vomiting (6%) and rash (6%).

In an open-label 48-week trial (TMC278-C213 Cohort 2) of 18 antiretroviral treatment-naïve pediatric participants with HIV-1 aged 6 to less than 12 years (weighing at least 17 kg) treated with RPV and other antiretrovirals, the most common adverse reactions were decreased appetite (17%), vomiting (11%), ALT increased (11%), AST increased (11%), and rash (11%).

In an open-label 48-week trial (TMC278HTX2002) of 26 virologically suppressed participants with HIV-1 less than 12 years of age (weighing at least 16 kg) treated with RPV and other antiretrovirals, the most commen adverse reactions were vomiting (15%), abdominal pain (12%), nausea (8%), ALT increased (12%), AST increased (8%), and decreased appetite (8%).

In a 48-week, open-label trial, 50 antiretroviral treatment-naïve pediatric participants with HIV-1 aged 12 to less than 18 years and weighing at least 35 kg (Cohort 1) and 52 virologically-suppressed pediatric participants aged 6 to less than 12 years and weighing at least 25 kg (Cohort 2) received FTC+TAF with EVG+COBI. With the exception of a decrease in the mean CD4+ cell count observed in Cohort 2 of this study, the safety profile in pediatric participants who received this combination was similar to that in adults.

Bone Mineral Density Effects

Among the pediatric participants in Cohort 1 receiving FTC+TAF with EVG+COBI, mean BMD increased from baseline to Week 48, +4.2% at the lumbar spine and +1.3% for the total body less head (TBLH). Mean changes from baseline BMD Z-scores were -0.07 for lumbar spine and -0.20 for TBLH at Week 48. In cohort 1, one participant had significant (at least 4%) lumbar spine BMD loss at Week 48.

Among the pediatric participants in Cohort 2 receiving FTC+TAF with EVG+COBI, mean BMD increased from baseline to Week 48, +3.9% at the lumbar spine and +4.2% for TBLH. Mean changes from baseline BMD Z-scores were -0.24 for lumbar spine and -0.19 for TBLH at Week 48. In Cohort 2, six participants had significant (at least 4%) lumbar spine BMD loss at Week 48; 2 participants also had at least 4% TBLH BMD loss at Week 48.

Change from Baseline in CD4+ Cell Counts

Although all participants in Cohort 2 receiving FTC+TAF with EVG+COBI had HIV-1 RNA

< 50 copies/mL, there was a decrease from baseline in CD4+ cell count at Weeks 24 and 48. The mean baseline and mean change from baseline in CD4+ cell count and in CD4% from Week 2 to Week 48 are presented in Table 3. All participants maintained their CD4+ cell counts above 400 cells/mm³ [see Use in Specific Populations (8.4) and Clinical Studies (14.3)].

Table 3Mean Change in CD4+ Count and CD4 Percentage from Baseline to
Week 48 in Virologically-Suppressed Pediatric Patients from 6 to <12
Years Who Switched to FTC+TAF with EVG+COBI

		Mean Change from Baseline						
	Baseline	Week 2	Week 4	Week 12	Week 24	Week 32	Week 48	
CD4+ Cell Count (cells/mm ³)	961 (275.5) ^a	-117	-114	-112	-118	-62	-66	
CD4%	38 (6.4) ^a	+0.3%	-0.1%	-0.8%	-0.8%	-1.0%	-0.6%	

a. Mean (SD)

Adrenal Function in Clinical Trials of RPV in Pediatric Participants

In trial TMC278-C213 Cohort 1, at Week 48, the overall mean change from baseline in basal cortisol showed an increase of 1.59 (0.24, 2.93) micrograms/dL.

Six of 30 (20%) participants with a normal 250 micrograms ACTH stimulation test at baseline developed an abnormal 250 micrograms ACTH stimulation test (peak cortisol level <18.1 micrograms/dL) during the trial. Three of these participants had an abnormal 250 micrograms ACTH stimulation test at Week 48. Overall, there were no serious adverse events, deaths, or treatment discontinuations that could clearly be attributed to adrenal insufficiency. The clinical significance of the abnormal 250 micrograms ACTH stimulation tests is not known.

In trial TMC278-C213 Cohort 2, basal cortisol at baseline was normal ($\geq 9 \mu g/dL$) for 4/18 participants, low for 13/18 participants, and missing for 1/18 participants.

Among the 4 participants with normal basal cortisol at baseline, 3 participants had either normal basal cortisol levels ($\geq 9 \mu g/dL$) or normal cortisol levels 1 hour after ACTH stimulation ($\geq 18.1 \mu g/dL$) throughout the trial and/or at the last available visit (Week 24 and Week 72), and 1 participant had low basal cortisol at the last available assessment (Week 48) and no ACTH stimulation test was performed. Among the 13 participants with low basal cortisol pre-dose at baseline, 2 participants had low basal and ACTH stimulated cortisol values throughout the trial, including ACTH stimulated cortisol at baseline before starting treatment with RPV. For both participants, no adverse events suggestive for adrenal insufficiency were reported. The remaining 11 participants had normal serum cortisol values after ACTH stimulation at baseline and/or during treatment.

In trial TMC278HTX2002, 15/26 participants had either normal basal cortisol ($\geq 9 \mu g/dL$) or normal cortisol 1 hour after ACTH stimulation ($\geq 18.1 \mu g/dL$), 9 had low basal cortisol on Day 1, and in 2 participants the baseline value was missing.

From the 19 participants with low basal cortisol at Week 48, in 15 participants, the Week 48 serum cortisol levels returned to normal (≥248 nmol/L) after repeat serum basal cortisol testing or was normal after ACTH stimulation testing (≥500 nmol/L). In 4 participants, the serum cortisol levels remained low after repeat serum basal cortisol testing or after ACTH stimulation testing. At Week 48, 6 participants had normal (basal) cortisol (≥9 ug/dL) and the Week 48 result was not available for 1 participant.

6.2 Postmarketing Experience

The following adverse reactions have been identified during postmarketing experience in patients receiving RPV or TAF-containing regimens. Because these reactions are reported voluntarily from a population of uncertain size, it is not always possible to reliably estimate their frequency or establish a causal relationship to drug exposure.

Rilpivirine:

Metabolism and Nutrition Disorders Weight increased

Skin and Subcutaneous Tissue Disorders

Severe skin and hypersensitivity reactions including DRESS (Drug Reaction with Eosinophilia and Systemic Symptoms)

Renal and Urinary Disorders

Nephrotic syndrome

Tenofovir alafenamide:

Skin and Subcutaneous Tissue Disorders Angioedema, urticaria, and rash

Renal and Urinary Disorders

Acute renal failure, acute tubular necrosis, proximal renal tubulopathy, and Fanconi syndrome

7 DRUG INTERACTIONS

7.1 Not Recommended with Other Antiretroviral Medications

Because ODEFSEY is a complete regimen, coadministration with other antiretroviral medications for the treatment of HIV-1 infection is not recommended.

7.2 Drugs Inducing or Inhibiting CYP3A Enzymes

RPV is primarily metabolized by CYP3A, and drugs that induce or inhibit CYP3A may affect the clearance of RPV [see Clinical Pharmacology (12.3)]. Coadministration of RPV and drugs that induce CYP3A may result in decreased plasma concentrations of RPV and loss of virologic response and possible resistance to RPV or to the class of NNRTIS [see Contraindications (4), Warnings and Precautions (5.6), and Table 4].

Coadministration of RPV and drugs that inhibit CYP3A may result in increased plasma concentrations of RPV and possible adverse events.

7.3 Drugs Inducing or Inhibiting P-glycoprotein

TAF, a component of ODEFSEY, is a substrate of P-gp, BCRP, OATP1B1, and OATP1B3. Drugs that strongly affect P-gp and BCRP activity may lead to changes in TAF absorption *(see Table 4)*. Drugs that induce P-gp activity are expected to decrease the absorption of TAF, resulting in decreased plasma concentration of TAF, which may lead to loss of therapeutic effect of ODEFSEY and development of resistance. Coadministration of ODEFSEY with other drugs that inhibit P-gp and BCRP may increase the absorption and plasma concentration of TAF.

7.4 Drugs Increasing Gastric pH

Coadministration of RPV with drugs that increase gastric pH may decrease plasma concentrations of RPV and lead to loss of virologic response and possible resistance to RPV or to the class of NNRTIs. Use of RPV with proton pump inhibitors is contraindicated and use of RPV with H₂-receptor antagonists requires staggered administration [see Contraindications (4) and Table 4].

7.5 QT Prolonging Drugs

There is limited information available on the potential for a pharmacodynamic interaction between RPV and drugs that prolong the QTc interval. In a study of healthy participants, higher than recommended doses of RPV, 75 mg once daily and 300 mg once daily (3 times and 12 times recommended daily dose in ODEFSEY) prolonged the QTc interval *[see Warnings and Precautions (5.6) and Clinical Pharmacology (12.2)]*. Consider alternative medications to ODEFSEY in patients taking a drug with a known risk of Torsade de Pointes.

7.6 Drugs Affecting Renal Function

Because FTC and tenofovir are primarily excreted by the kidneys by a combination of glomerular filtration and active tubular secretion, coadministration of ODEFSEY with drugs that reduce renal function or compete for active tubular secretion may increase concentrations of FTC, tenofovir, and other renally eliminated drugs and this may increase the risk of adverse reactions. Some examples of drugs that are eliminated by active tubular secretion include, but are not limited to, acyclovir, cidofovir, ganciclovir, valacyclovir, valganciclovir, aminoglycosides (e.g., gentamicin), and high-dose or multiple NSAIDs [see Warnings and Precautions (5.5)].

7.7 Significant Drug Interactions

Table 4 provides a listing of established or potentially clinically significant drug interactions with recommended steps to prevent or manage the drug interaction (the table is not all inclusive). The drug interactions described are based on studies conducted with either ODEFSEY, the components of ODEFSEY (FTC, RPV and TAF) as individual agents, or are predicted drug interactions that may occur with ODEFSEY [see Clinical Pharmacology (12.3), Tables 9-12]. For list of contraindicated drugs, [see Contraindications (4)].

		I
Concomitant Drug Class: Drug Name	Effect on Concentration ^b	Clinical Comment
Antacids: antacids (e.g., aluminum, magnesium hydroxide, or calcium carbonate)	 ↔ RPV (antacids taken at least 2 hours before or at least 4 hours after RPV) ↓ RPV (concomitant intake) 	Administer antacids at least 2 hours before or at least 4 hours after ODEFSEY.
Anticonvulsants: carbamazepine oxcarbazepine phenobarbital phenytoin	↓ RPV	Coadministration is contraindicated due to potential for loss of virologic response and development of resistance.
Antimycobacterials: rifampin rifapentine	↓RPV	Coadministration is contraindicated due to potential for loss of virologic response and development of resistance.
Antimycobacterials: rifabutin	↓ RPV° ↓ TAF	Coadministration of ODEFSEY with rifabutin is not recommended.
Azole Antifungal Agents: fluconazole itraconazole ketoconazole posaconazole voriconazole	↑ RPV ^{c,d} ↑ TAF ↓ ketoconazole ^{c,d}	No dosage adjustment is required when ODEFSEY is coadministered with azole antifungal agents. Clinically monitor for breakthrough fungal infections when azole antifungals are coadministered with ODEFSEY.
Glucocorticoid (systemic): dexamethasone (more than a single dose)	↓RPV	Coadministration is contraindicated due to potential for loss of virologic response and development of resistance.
H ₂ -Receptor Antagonists: cimetidine famotidine nizatidine ranitidine	↔ RPV ^{c,d} (famotidine taken 12 hours before RPV or 4 hours after RPV) ↓ RPV ^{c,d} (famotidine taken 2 hours before RPV)	Administer H ₂ -receptor antagonists at least 12 hours before or at least 4 hours after ODEFSEY.
Herbal Products: St. John's wort (Hypericum perforatum)	↓RPV	Coadministration is contraindicated due to potential for loss of virologic response and development of resistance.

Table 4 Significant^a Drug Interactions

Concomitant Drug Class: Drug Name	Effect on Concentration ^b	Clinical Comment
Macrolide or Ketolide Antibiotics: clarithromycin erythromycin telithromycin	 ↑ RPV ↔ clarithromycin ↔ erythromycin ↔ telithromycin 	Where possible, alternatives such as azithromycin should be considered.
Narcotic Analgesics: methadone	 ↓ R(–) methadone^c ↓ S(+) methadone^c ↔ RPV^c ↔ methadone^c (when used with tenofovir) 	No dosage adjustments are required when initiating coadministration of methadone with ODEFSEY. However, clinical monitoring is recommended, as methadone maintenance therapy may need to be adjusted in some patients.
Proton Pump Inhibitors: e.g., dexlansoprazole, esomeprazole, lansoprazole, omeprazole, pantoprazole, rabeprazole	↓ RPV	Coadministration is contraindicated due to potential for loss of virologic response and development of resistance.

a. This table is not all inclusive.

b. Increase= \uparrow ; Decrease= \downarrow ; No Effect= \leftrightarrow

c. The interaction was evaluated in a clinical study. All other drug interactions shown are predicted.

d. This interaction study has been performed with a dose higher than the recommended dose for RPV. The dosing recommendation is applicable to the recommended dose of RPV 25 mg once daily.

7.8 Drugs Without Clinically Significant Interactions with ODEFSEY

Based on drug interaction studies conducted with the fixed dose combination or components of ODEFSEY, no clinically significant drug interactions have been observed when ODEFSEY is combined with the following drugs: acetaminophen, atorvastatin, chlorzoxazone, digoxin, ethinyl estradiol, ledipasvir, metformin, midazolam, norethindrone, norgestimate, sildenafil, simeprevir, sofosbuvir, velpatasvir, and voxilaprevir.

8 USE IN SPECIFIC POPULATIONS

8.1 Pregnancy

Pregnancy Exposure Registry

There is a pregnancy exposure registry that monitors pregnancy outcomes in individuals exposed to ODEFSEY during pregnancy. Healthcare providers are encouraged to register patients by calling the Antiretroviral Pregnancy Registry (APR) at 1-800-258-4263.

Risk Summary

Available data from the APR show no statistically significant difference in the overall risk of

major birth defects for emtricitabine (FTC), rilpivirine (RPV) or tenofovir alafenamide (TAF) compared with the background rate for major birth defects of 2.7% in a US reference population of the Metropolitan Atlanta Congenital Defects Program (MACDP) *(see Data)*. The rate of miscarriage is not reported in the APR. The estimated background rate of miscarriage in the clinically recognized pregnancies in the U.S. general population is 15-20%.

Based on the experience of pregnant individuals with HIV-1 who completed a clinical trial through the postpartum period with an RPV-based regimen, no dose adjustments are required for pregnant patients who are already on a stable RPV-containing regimen prior to pregnancy and who are virologically suppressed (HIV-1 RNA less than 50 copies per mL). Lower exposures of RPV were observed during pregnancy compared to the postpartum period. Therefore, viral load should be monitored closely [see Data and Clinical Pharmacology (12.3)].

In animal studies, no adverse developmental effects were observed when the components of ODEFSEY were administered separately during the period of organogenesis at exposures up to 60 and 108 times (mice and rabbits, respectively; FTC), 15 and 70 times (rats and rabbits, respectively; RPV) and equal to and 53 times (rats and rabbits, respectively; TAF) the exposure at the recommended daily dose of these components in ODEFSEY *(see Data).* Likewise, no adverse developmental effects were seen when FTC was administered to mice and RPV was administered to rats through lactation at exposures up to approximately 60 and 63 times, respectively, the exposure at the recommended daily dose of these components in ODEFSEY. No adverse effects were observed in the offspring when TDF was administered through lactation at tenofovir exposures of approximately 14 times the exposure at the recommended daily dosage of ODEFSEY.

Data

Human Data

Prospective reports from the APR of overall major birth defects in pregnancies exposed to drug components of ODEFSEY are compared with a U.S. background major birth defect rate. Methodological limitations of the APR include the use of MACDP as the external comparator group. The MACDP population is not disease-specific, evaluates women and infants from a limited geographic area, and does not include outcomes for births that occurred at less than 20 weeks gestation.

Emtricitabine (FTC):

Based on prospective reports to the APR of over 5,400 exposures to FTC-containing regimens during pregnancy resulting in live births (including over 3,900 exposed in the first trimester and over 1,500 exposed in the second/third trimester), the prevalence of birth defects in live births was 2.6% (95% CI: 2.2% to 3.2%) and 2.7% (95% CI: 1.9% to 3.7%) following first and second/third trimester exposure, respectively, to FTC-containing regimens.

Rilpivirine (RPV):

RPV in combination with a background regimen was evaluated in a clinical trial of 19 pregnant participants with HIV-1 during the second and third trimesters and postpartum. Each of the subjects were on an RPV-based regimen at the time of enrollment. Twelve participants completed the trial through the postpartum period (6-12 weeks after delivery) and pregnancy outcomes are missing for six participants. The exposure (Coh and AUC) of total RPV was approximately 30 to 40% lower during pregnancy compared with postpartum (6 to 12 weeks). The protein binding of RPV was similar (>99%) during second trimester, third trimester, and postpartum period [see Clinical Pharmacology (12.3)]. One participant discontinued the trial following fetal death at 25 weeks gestation due to suspected premature rupture of membranes. Among the 12 participants who were virologically suppressed at baseline (less than 50 copies/mL), virologic response was preserved in 10 participants (83.3%) through the third trimester visit and in 9 participants (75%) through the 6-12 week postpartum visit. Virologic outcomes during the third trimester visit were missing for two participants who were withdrawn (one participant was nonadherent to the study drug and one participant withdrew consent). Among the 10 infants with HIV test results available, born to 10 pregnant participants with HIV-1, all had test results that were negative for HIV-1 at the time of delivery and up to 16 weeks postpartum. All 10 infants received antiretroviral prophylactic treatment with zidovudine. RPV was well tolerated during pregnancy and postpartum. There were no new safety findings compared with the known safety profile of RPV in adults with HIV-1.

Based on prospective reports to the APR of over 750 exposures to RPV-containing regimens during pregnancy resulting in live births (including over 550 exposed in the first trimester and over 200 exposed in the second/third trimester), the prevalence of birth defects in live births was 1.4% (95% CI: 0.6% to 2.8%) and 1.5% (95% CI: 0.3% to 4.3%) following first and second/third trimester exposure, respectively, to RPV-containing regimens.

Tenofovir Alafenamide (TAF):

Based on prospective reports to the APR of over 660 exposures to TAF-containing regimens during pregnancy resulting in live births (including over 520 exposed in the first trimester and over 130 exposed in the second/third trimester), the prevalence of birth defects in live births was 4.2% (95% CI: 2.6% to 6.3%) and 3.0% (95% CI: 0.8% to 7.5%) following first and second/third trimester exposure, respectively, to TAF-containing regimens.

Animal Data

Emtricitabine: FTC was administered orally to pregnant mice (250, 500, or 1000 mg/kg/day) and rabbits (100, 300, or 1000 mg/kg/day) through organogenesis (on gestation days 6 through 15, and 7 through 19, respectively). No significant toxicological effects were observed in embryo-fetal toxicity studies performed with FTC in mice at exposures (AUC) approximately 60 times higher and in rabbits at approximately 108 times higher than human exposures at the recommended daily dose. In a pre/postnatal development study with FTC,

mice were administered doses up to 1000 mg/kg/day; no significant adverse effects directly related to drug were observed in the offspring exposed daily from before birth (*in utero*) through sexual maturity at daily exposures (AUC) of approximately 60-fold higher than human exposures at the recommended daily dose.

Rilpivirine: RPV was administered orally to pregnant rats (40, 120, or 400 mg/kg/day) and rabbits (5, 10, or 20 mg/kg/day) through organogenesis (on gestation days 6 through 17, and 6 through 19, respectively). No significant toxicological effects were observed in embryo-fetal toxicity studies performed with RPV in rats and rabbits at exposures 15 (rats) and 70 (rabbits) times higher than the exposure in humans at the recommended dose of 25 mg once daily. In a pre/postnatal development study with RPV, where rats were administered up to 400 mg/kg/day through lactation, no significant adverse effects directly related to drug were noted in the offspring.

Tenofovir Alafenamide: TAF was administered orally to pregnant rats (25, 100, or 250 mg/kg/day) and rabbits (10, 30, or 100 mg/kg/day) through organogenesis (on gestation days 6 through 17, and 7 through 20, respectively). No adverse embryo-fetal effects were observed in rats and rabbits at TAF exposures similar to (rats) and approximately 53 (rabbits) times higher than the exposure in humans at the recommended daily dose of ODEFSEY. TAF is rapidly converted to tenofovir; the observed tenofovir exposure in rats and rabbits were 59 (rats) and 93 (rabbits) times higher than human tenofovir exposures at the recommended daily doses. Since TAF is rapidly converted to tenofovir and a lower tenofovir exposure in rats and mice was observed after TAF administration compared to tenofovir disoproxil fumarate (TDF, another prodrug for tenofovir) administration, a pre/postnatal development study in rats was conducted only with TDF. Doses up to 600 mg/kg/day were administered through lactation, no adverse effects were observed in the offspring on gestation day 7 [and lactation day 20] at tenofovir exposures of approximately 14 [21] times higher than the exposures in humans at the recommended daily dose of ODEFSEY.

8.2 Lactation

Risk Summary

Data from the published literature report the presence of FTC, TAF, and TFV (tenofovir) in human milk; it is unknown if RPV is present in human milk. RPV is present in rat milk (see *Data*). Data from the published literature have not reported adverse effects of FTC or TAF on a breastfed child; it is not known if RPV has effects on the breastfed child. It is not known if the components of ODEFSEY affect milk production.

Potential risks of breastfeeding include: (1) HIV-1 transmission to infants without HIV-1, (2) developing viral resistance in infants with HIV-1, and (3) adverse reactions in a breastfed infant similar to those seen in adults.

<u>Data</u>

Rilpivirine: In animals, no studies have been conducted to assess the excretion of RPV directly; however, RPV was measured in rat pups which were exposed through the milk of treated dams (dosed up to 400 mg/kg/day).

8.4 Pediatric Use

The efficacy and safety of ODEFSEY as a complete regimen for the treatment of HIV-1 was established in pediatric patients 6 years of age and older with body weight greater than or equal to 25 kg [see Dosage and Administration (2.2)]. No pediatric clinical trials were conducted with ODEFSEY. Use of ODEFSEY in this age group is supported by adequate and well-controlled studies of RPV+FTC+TDF in adults with HIV-1 infection, adequate and well-controlled studies of FTC+TAF with EVG+COBI in adults with HIV-1, and by the following pediatric studies conducted using the components of ODEFSEY [see Clinical Studies (14)]:

- 48-week open-label trials of antiretroviral treatment-naïve pediatric participants with HIV-1 aged 12 to less than 18 years and weighing at least 32 kg (N=36) and aged 6 to less than 12 years weighing at least 17 kg (N=18) treated with RPV and other antiretrovirals. The safety and efficacy of RPV administered with other antiretrovirals were similar to that in antiretroviral treatment-naïve adults with HIV-1 on this regimen [see Adverse Reactions (6.1) and Clinical Studies (14)].
- 48-week open-label trial of 26 virologically-suppressed pediatric participants with HIV-1 aged less than 12 years old and weighing at least 16 kg (N=26) treated with RPV and other antiretrovirals. The safety and efficacy of RPV administered with other antiretrovirals were similar to that in virologically-suppressed adults with HIV-1 on this regimen [see Adverse Reactions (6.1)]
- 48-week open-label trials of antiretroviral treatment-naïve pediatric participants with HIV-1 aged 12 to less than 18 years and weighing at least 35 kg (N=50) and virologically-suppressed pediatric participants between the ages of 6 to less than 12 years weighing at least 25 kg (N=52) treated with FTC+TAF with EVG+COBI. The safety and efficacy of FTC+TAF with EVG+COBI were similar to that in adults with HIV-1 on this regimen, with the exception of a decrease from baseline in CD4+ cell counts in participants 6 to less than 12 years of age weighing at least 25 kg [see Adverse Reactions (6.1) and Clinical Studies (14)].

Because it is a fixed-dose combination tablet, the dose of ODEFSEY cannot be adjusted for patients of lower age and weight. The safety and efficacy of ODEFSEY have not been established in pediatric patients weighing less than 25 kg [see Clinical Pharmacology (12.3) and Clinical Studies (14)].

8.5 Geriatric Use

In clinical trials, 80 of the 97 participants enrolled aged 65 years and over received FTC+TAF with EVG+COBI. No differences in safety or efficacy have been observed

between elderly participants and those between 12 and less than 65 years of age. Clinical trials of RPV did not include sufficient numbers of participants aged 65 years and over to determine whether they respond differently from younger participants [see Clinical Pharmacology (12.3)].

8.6 Renal Impairment

No dosage adjustment of ODEFSEY is recommended in patients with estimated creatinine clearance greater than or equal to 30 mL per minute. ODEFSEY should be used with caution in adults patients with ESRD (estimated creatinine clearance below 15mL per minute) who are receiving chronic hemodialysis and increased monitoring is recommended for RPV-related adverse effects in patients with ESRD, as RPV concentrations may be increased due to alteration of drug absorption, distribution, and metabolism secondary to renal dysfunction. On days of hemodialysis, administer the daily dose of ODEFSEY after completion of hemodialysis treatment [see Dosage and Administration (2.4) and Clinical Pharmacology (12.3)].

ODEFSEY is not recommended in patients with severe renal impairment (estimated creatinine clearance of 15 to below 30 mL per minute), or in patients with ESRD who are not receiving chronic hemodialysis, as the safety of ODEFSEY has not been established in these populations [see Dosage and Administration (2.4) and Clinical Pharmacology (12.3)].

8.7 Hepatic Impairment

No dosage adjustment of ODEFSEY is recommended in patients with mild (Child-Pugh Class A) or moderate (Child-Pugh Class B) hepatic impairment. ODEFSEY has not been studied in patients with severe hepatic impairment (Child-Pugh Class C) [see Clinical Pharmacology (12.3)].

10 OVERDOSAGE

Limited data are available on overdose of the components of ODEFSEY in patients. If overdose occurs, monitor the patient for evidence of toxicity. Treatment of overdose with ODEFSEY consists of general supportive measures including monitoring of vital signs and ECG (QT interval) as well as observation of the clinical status of the patient.

Emtricitabine (FTC): Hemodialysis treatment removes approximately 30% of the FTC dose over a 3-hour dialysis period starting within 1.5 hours of FTC dosing (blood flow rate of 400 mL per minute and a dialysate flow rate of 600 mL per minute). It is not known whether FTC can be removed by peritoneal dialysis.

Rilpivirine (RPV): Human experience of overdose with RPV is limited. There is no specific antidote for overdose with RPV. Since RPV is highly bound to plasma protein, dialysis is unlikely to result in significant removal of RPV.

Tenofovir Alafenamide (TAF): Tenofovir is efficiently removed by hemodialysis with an extraction coefficient of approximately 54%.

11 DESCRIPTION

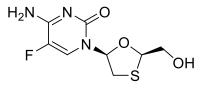
ODEFSEY (emtricitabine, rilpivirine, and tenofovir alafenamide) is a fixed-dose combination tablet containing emtricitabine (FTC), rilpivirine (RPV), and tenofovir alafenamide (TAF) for oral administration.

- FTC, a synthetic nucleoside analog of cytidine, is an HIV-1 nucleoside analog reverse transcriptase inhibitor (HIV-1 NRTI).
- RPV is an HIV-1 non-nucleoside reverse transcriptase inhibitor (NNRTI).
- TAF, an HIV-1 NRTI, is converted in vivo to tenofovir, an acyclic nucleoside phosphonate (nucleotide) analog of adenosine 5'-monophosphate.

Each tablet contains 200 mg of FTC, 25 mg of RPV (equivalent to 27.5 of rilpivirine hydrochloride) and 25 mg of TAF (equivalent to 28 mg of tenofovir alafenamide fumarate) and the following inactive ingredients: croscarmellose sodium, lactose monohydrate, magnesium stearate, microcrystalline cellulose, polysorbate 20, and povidone. The tablets are film-coated with a coating material containing iron oxide black, polyethylene glycol, polyvinyl alcohol, talc, and titanium dioxide.

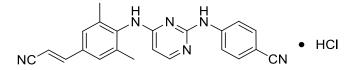
Emtricitabine: The chemical name of FTC is 4-amino-5-fluoro-1-(2R-hydroxymethyl-1,3-oxathiolan-5*S*-yl)-(1*H*)-pyrimidin-2-one. FTC is the (-)enantiomer of a thio analog of cytidine, which differs from other cytidine analogs in that it has a fluorine in the 5 position.

FTC has a molecular formula of $C_8H_{10}FN_3O_3S$ and a molecular weight of 247.24 and has the following structural formula:



FTC is a white to off-white powder with a solubility of approximately 112 mg per mL in water at 25 °C.

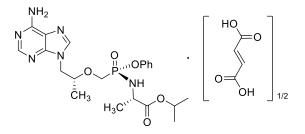
Rilpivirine: The chemical name of rilpivirine hydrochloride drug substance is 4-[[4-[[4-[(E)-2-cyanoethenyl]-2,6-dimethylphenyl]amino]-2-pyrimidinyl]amino]benzonitrile monohydrochloride. Its molecular formula is C₂₂H₁₈N₆ • HCl and its molecular weight is 402.88. Rilpivirine hydrochloride has the following structural formula:



Rilpivirine hydrochloride is a white to almost white powder. Rilpivirine hydrochloride is practically insoluble in water over a wide pH range.

Tenofovir Alafenamide: The chemical name of tenofovir alafenamide fumarate drug substance is L-alanine, N-[(S)-[[(1R)-2-(6-amino-9H-purin-9-yl)-1- methylethoxy]methyl]phenoxyphosphinyl]-, 1-methylethyl ester, (2E)-2-butenedioate (2:1).

Tenofovir alafenamide fumarate has an empirical formula of $C_{21}H_{29}O_5N_6P_{4}(C_4H_4O_4)$ and a formula weight of 534.50 and has the following structural formula:



Tenofovir alafenamide fumarate is a white to off-white or tan powder with a solubility of 4.7 mg per mL in water at 20 °C.

12 CLINICAL PHARMACOLOGY

12.1 Mechanism of Action

ODEFSEY is a fixed dose combination of antiretroviral drugs emtricitabine, rilpivirine, and tenofovir alafenamide [see Microbiology (12.4)].

12.2 Pharmacodynamics

Cardiac Electrophysiology

When higher than recommended RPV doses of 75 mg (3 times the recommended dosage in ODEFSEY) once daily and 300 mg (12 times the recommended dosage in ODEFSEY) once daily were studied in healthy adults, the maximum mean time-matched (95% upper confidence bound) differences in QTcF interval from placebo after baseline correction were 10.7 (15.3) and 23.3 (28.4) milliseconds, respectively. Steady-state administration of RPV 75 mg once daily and 300 mg once daily resulted in a mean steady-state C_{max} approximately 2.6 times and 6.7 times, respectively, higher than the mean C_{max} observed with the recommended 25 mg once daily dose of RPV [see Warnings and Precautions (5.6)].

The effect of RPV at the recommended dose of 25 mg once daily on the QTcF interval was evaluated in a randomized, placebo-, and active- (moxifloxacin 400 mg once daily) controlled crossover study in 60 healthy adults, with 13 measurements over 24 hours at steady state. The maximum mean time-matched (95% upper confidence bound) differences in QTcF interval from placebo after baseline correction was 2 (5) milliseconds (i.e., below the threshold of clinical concern).

In a thorough QT/QTc study in 48 healthy participants, TAF at the recommended dose and at a dose approximately 5 times the recommended dose, did not affect the QT/QTc interval and did not prolong the PR interval.

The effect of FTC on the QT interval is not known.

12.3 Pharmacokinetics

Absorption, Distribution, Metabolism, and Excretion

The pharmacokinetic properties of the components of ODEFSEY are provided in Table 5. The multiple dose pharmacokinetic parameters of FTC, RPV and TAF and its metabolite tenofovir are provided in Table 6.

	Rilpivirine	Emtricitabine	Tenofovir Alafenamide
Absorption			
T _{max} (h)	4	3	1
Effect of moderate fat meal (relative	AUC Ratio = 1.13	AUC Ratio =	AUC Ratio = 1.45
to fasting) ^a	(1.03, 1.23)	0.91 (0.89, 0.93)	(1.33, 1.58)
Effect of high fat meal (relative to	AUC Ratio = 1.72	AUC Ratio =	AUC Ratio = 1.53
fasting) ^a	(1.49, 1.99)	0.88 (0.85, 0.90)	(1.39, 1.69)
Distribution			
% Bound to human plasma proteins	~99	<4	~80
Source of protein binding data	In vitro	In vitro	Ex vivo
Blood-to-plasma ratio	0.7	0.6	1.0
Metabolism			
Metabolism	СҮРЗА	Not significantly metabolized	Cathepsin A ^b (PBMCs) CES1 (hepatocytes) CYP3A (minimal)
Elimination			
Major route of elimination	Metabolism	Glomerular filtration and active tubular secretion	Metabolism (>80% of oral dose)
t _{1/2} (h) ^c	50	10	0.51
% Of dose excreted in urine ^d	6	70	<1
% Of dose excreted in feces ^d	85	13.7	31.7

Table 5 Pharmacokinetic Properties of the Components of ODEFSEY

PBMCs = peripheral blood mononuclear cells; CES1 = carboxylesterase 1.

a. Values refer to geometric mean ratio [fed/ fasted] in PK parameters and (90% confidence interval). High-calorie/high-fat meal = ~800 kcal, 50% fat. Moderate-fat meal = ~600 kcal, 27% fat.

b. In vivo, TAF is hydrolyzed within cells to form tenofovir (major metabolite), which is phosphorylated to the active metabolite, tenofovir diphosphate. In vitro studies have shown that TAF is metabolized to tenofovir by cathepsin A in PBMCs and macrophages; and by CES1 in hepatocytes. Upon coadministration with the moderate CYP3A inducer probe efavirenz, TAF exposure was unaffected.

c. t_{1/2} values refer to median terminal plasma half-life. Note that the pharmacologically active metabolite, tenofovir diphosphate, has a half-life of 150-180 hours within PBMCs.

d. Dosing in mass balance studies: FTC (single dose administration of [¹⁴C] emtricitabine after multiple dosing of emtricitabine for ten days); TAF (single dose administration of [¹⁴C] tenofovir alafenamide).

Table 6Multiple Dose Pharmacokinetic Parameters of Emtricitabine, Rilpivirine,
Tenofovir Alafenamide and its Metabolite Tenofovir Following Oral
Administration with a Meal in Adults with HIV-1

Parameter Mean (CV%)	Emtricitabine ^a	Rilpivirine ^b	Rilpivirine ^b Tenofovir Alafenamide ^c	
C _{max} (microgram per mL)	2.1 (20.2)	NA	0.16 (51.1)	0.02 (26.1)
AUC _{tau} (microgram•hour per mL)	11.7 (16.6)	2.2 (38.1)	0.21 (71.8)	0.29 (27.4)
C _{trough} (microgram per mL)	0.10 (46.7)	0.08 (44.3)	NA	0.01 (28.5)

CV = Coefficient of Variation; NA = Not Applicable

a. From Intensive PK analysis in a phase 2 trial in adults with HIV-1 treated with FTC+TAF with EVG+COBI (n=19).

b. From Population PK analysis in a trial of treatment-naïve adults with HIV-1 treated with RPV (n=679).

c. From Population PK analysis in two trials of treatment-naïve adults with HIV-1 treated within EVG+COBI+FTC+TAF (n=539).

d. From Population PK analysis in two trials of treatment-naïve adults with HIV-1 treated with EVG+COBI+FTC+TAF (n=841).

Specific Populations

Geriatric Patients

The pharmacokinetics of FTC and TAF have not been fully evaluated in the elderly (65 years of age and older). Population pharmacokinetics analysis of participants with HIV-1 in Phase 2 and Phase 3 trials of FTC+TAF with EVG+COBI showed that age did not have a clinically relevant effect on exposures of TAF up to 75 years of age.

The pharmacokinetics of RPV have not been fully evaluated in the elderly (65 years of age and older) [see Use in Specific Populations (8.5)].

Pediatric Patients

Exposures of TAF in 24 pediatric participants with HIV-1 aged 12 to less than 18 years who received FTC+TAF with EVG+COBI were decreased (23% for TAF AUC) compared to exposures achieved in treatment-naïve adults following administration of FTC+TAF with EVG+COBI. These exposure differences are not thought to be clinically significant based on exposure-response relationships. FTC exposures were similar in adolescents compared to treatment-naïve adults.

Exposures of FTC, TAF and TFV in 23 pediatric participants with HIV-1 aged 6 to less than 12 years who received FTC+TAF with EVG+COBI were higher (50 to 80% for AUC) than exposures achieved in adults following the administration of FTC+TAF

with EVG+COBI, however, the increase was not considered clinically significant as the safety profiles were similar in adult and pediatric participants.

The PK of RPV in pediatric participants with HIV aged 6 to less than 18 years who received RPV 25 mg once daily were comparable to or slightly higher than those obtained in adults with HIV-1 [see Use In Specific Populations (8.4)].

Race and Gender

No clinically significant changes in the pharmacokinetics of the components of ODEFSEY have been observed based on race or gender.

Patients with Renal Impairment

Rilpivirine: Population pharmacokinetic analysis indicated that RPV exposure was similar in participants with HIV-1 and eGFR 60 to 89 mL per minute by Cockcroft-Gault method, relative to participants with HIV-1 and normal renal function. There is limited or no information regarding the pharmacokinetics of RPV in patients with moderate or severe renal impairment or in patients with end-stage renal disease [see Use in Specific Populations (8.6)].

Emtricitabine and Tenofovir Alafenamide: The pharmacokinetics of FTC+TAF with EVG+COBI in participants with HIV-1 and renal impairment (eGFR 30 to 69 mL per minute by Cockcroft-Gault method), and in participants with HIV-1 and ESRD (estimated creatinine clearance of less than 15 mL per minute by Cockcroft-Gault method) receiving chronic hemodialysis were evaluated in subsets of virologically-suppressed participants in open-label trials. The pharmacokinetics of TAF were similar among healthy participants, participants with HIV-1 and mild or moderate renal impairment, and participants with HIV-1 and ESRD receiving chronic hemodialysis; increases in FTC and TFV exposures in participants with HIV-1 and renal impairment were not considered clinically relevant (Table 7).

Table 7Pharmacokinetics of FTC and a Metabolite of TAF (Tenofovir) in Adults
with HIV-1 and Renal Impairment as Compared to Participants with
Normal Renal Function

	AUC _{tau} (microgram-hour per mL) Mean (CV%)					
Estimated Creatinine Clearance ^a	≥90 mL per minute (N=18) ^b 60–89 mL pe minute (N=11		30–59 mL per minute (N=18) ^d	<15 mL per minute (N=12) ^e		
Emtricitabine	11.4 (11.9)	17.6 (18.2)	23.0 (23.6)	62.9 (48.0) ^f		
	0.32 (14.9)	0.46 (31.5)	0.61 (28.4)	8.72 (39.4) ^g		

a. By Cockcroft-Gault method.

b. From a phase 2 trial in adults with HIV-1 and normal renal function treated with FTC+TAF with EVG+COBI.

c. These participants had an eGFR ranging from 60 to 69 mL per minute.

d. From a phase 3 trial in adults with HIV-1 and renal impairment treated with FTC+TAF with EVG+COBI.

e. From a phase 3 trial in adults with HIV-1 and ESRD receiving chronic hemodialysis treated with FTC+TAF with EVG+COBI; PK assessed prior to hemodialysis following 3 consecutive daily doses of FTC+TAF with EVG+COBI.

f. N=11.

g. N=10.

Patients with Hepatic Impairment

Emtricitabine: The pharmacokinetics of FTC have not been studied in participants with hepatic impairment; however, FTC is not significantly metabolized by liver enzymes, so the impact of hepatic impairment should be limited.

Rilpivirine: In a study comparing 8 participants with mild hepatic impairment (Child-Pugh score A) to 8 matched controls and 8 participants with moderate hepatic impairment (Child-Pugh score B) to 8 matched controls, the multiple-dose exposure of RPV was 47% higher in participants with mild hepatic impairment and 5% higher in participants with moderate hepatic impairment [see Use in Specific Populations (8.7)].

Tenofovir Alafenamide: Clinically relevant changes in the pharmacokinetics of tenofovir alafenamide or its metabolite tenofovir were not observed in participants with mild, moderate (Child-Pugh A and B), or severe hepatic impairment (Child-Pugh C) [see Use in Specific Populations (8.7)].

Hepatitis B and/or Hepatitis C Virus Coinfection

The pharmacokinetics of FTC and TAF have not been fully evaluated in participants with hepatitis B and/or C virus. Population pharmacokinetic analysis indicated that hepatitis B and/or C virus coinfection had no clinically relevant effect on the exposure of RPV.

Pregnancy and Postpartum

Rilpivirine: The exposure (C_{0h} and AUC_{24h}) to total RPV after intake of RPV 25 mg once daily as part of an antiretroviral regimen was 30 to 40% lower during pregnancy (similar for the second and third trimester), compared with postpartum (see Table 8). However, the exposure during pregnancy was not significantly different from exposures obtained in Phase 3 trials of RPV-containing regimens. Based on the exposure-response relationship for RPV, this decrease is not considered clinically relevant in patients who are virologically-suppressed. The protein binding of RPV was similar (>99%) during the second trimester, third trimester, and postpartum.

Table 8Pharmacokinetic Results of Total Rilpivirine After Administration of
Rilpivirine 25 mg Once Daily as Part of an Antiretroviral Regimen,
During the 2nd Trimester of Pregnancy, the 3rd Trimester of Pregnancy
and Postpartum

Pharmacokinetics of total rilpivirine (mean ± SD, t _{max} : median [range])	Postpartum (6-12 Weeks) (n=11)	2 nd Trimester of pregnancy (n=15)	3 rd Trimester of pregnancy (n=13)
C _{0h} , ng/mL	111 ± 69.2	65.0 ± 23.9	63.5 ± 26.2
C _{min} , ng/mL	84.0 ± 58.8	54.3 ± 25.8	52.9 ± 24.4
C _{max} , ng/mL	167 ± 101	121 ± 45.9	123 ± 47.5
t _{max} , h	4.00 (2.03-25.08)	4.00 (1.00-9.00)	4.00 (2.00-24.93)
AUC _{24h} , ng.h/mL	2714 ± 1535	1792 ± 711	1762 ± 662

Drug Interaction Studies

Rilpivirine: RPV is primarily metabolized by CYP3A, and drugs that induce or inhibit CYP3A may thus affect the clearance of RPV.

RPV at a dose of 25 mg once daily is not likely to have a clinically relevant effect on the exposure of medicinal products metabolized by CYP enzymes.

TAF is not an inhibitor of CYP1A2, CYP2B6, CYP2C8, CYP2C9, CYP2C19, CYP2D6, or UGT1A1. TAF is a weak inhibitor of CYP3A in vitro. TAF is not an inhibitor or inducer of CYP3A in vivo.

The drug interaction studies described in Tables 9-12 were conducted with ODEFSEY (FTC/RPV/TAF) or the components of ODEFSEY (FTC, RPV, or TAF) administered individually.

The effects of coadministered drugs on the exposures of RPV and TAF are shown in Tables 9 and 10, respectively. The effects of RPV and TAF on the exposure of coadministered drugs are shown in Tables 11 and 12, respectively. For information regarding clinical recommendations, *see Drug Interactions (7)*.

Coadministered Drug	Dose/Schedule			oadministered			Pharma With/Wit	an Ratio of R cokinetic Par hout Coadm Drug (90% Cl) lo Effect = 1.0	ameters inistered);
	Coadministered Drug (mg)	RPV (mg)	N	C _{max}	AUC	C _{min}			
Acetaminophen	500 single dose	150 once daily ^a	16	1.09 (1.01, 1.18)	1.16 (1.10, 1.22)	1.26 (1.16, 1.38)			
Atorvastatin	40 once daily	150 once daily ^a	16	0.91 (0.79, 1.06)	0.90 (0.81, 0.99)	0.90 (0.84, 0.96)			
Chlorzoxazone	500 single dose taken 2 hours after RPV	150 once daily ^a	16	1.17 (1.08, 1.27)	1.25 (1.16, 1.35)	1.18 (1.09, 1.28)			
Ethinylestradiol/ Norethindrone	0.035 once daily /1 mg once daily	25 once daily ^b	15	↔ ^c	↔c	↔ ^c			
Famotidine	40 single dose taken 12 hours before RPV	150 single dose ^a	24	0.99 (0.84, 1.16)	0.91 (0.78, 1.07)	NA			
Famotidine	40 single dose taken 2 hours before RPV	150 single dose ^a	23	0.15 (0.12, 0.19)	0.24 (0.20, 0.28)	NA			
Famotidine	40 single dose taken 4 hours after RPV	150 single dose ^a	24	1.21 (1.06, 1.39)	1.13 (1.01, 1.27)	NA			
Ketoconazole	400 once daily	150 once daily ^a	15	1.30 (1.13, 1.48)	1.49 (1.31, 1.70)	1.76 (1.57, 1.97)			
Methadone	60-100 once daily, individualized dose	25 once daily ^b	12	↔ ^c	↔ ^c	↔ ^c			
Ledipasvir/ Sofosbuvir	90/400 once daily	25 once daily ^d	42	0.97 (0.92, 1.02)	0.95 (0.91, 0.98)	0.93 (0.89, 0.97)			
Omeprazole	20 once daily	25 single dose ^b	15	0.30 (0.24, 0.38)	0.35 (0.28, 0.44)	NA			
Rifabutin	300 once daily	25 once daily ^b	18	0.69 (0.62, 0.76)	0.58 (0.52, 0.65)	0.52 (0.46, 0.59)			
Rifampin	600 once daily	150 once daily ^a	16	0.31 (0.27, 0.36)	0.20 (0.18, 0.23)	0.11 (0.10, 0.13)			

Table 9Changes in Pharmacokinetic Parameters for RPV in the Presence of
Coadministered Drugs in Healthy Participants

Coadministered Drug	Dose/Sched	Dose/Schedule		Pharma With/Wit	ean Ratio of R cokinetic Par hout Coadmi Drug (90% CI) lo Effect = 1.0	ameters inistered ;
	Coadministered Drug (mg)	RPV (mg)	Ν	C _{max}	AUC	C _{min}
Simeprevir	25 once daily	150 once daily ^b	23	1.04 (0.95, 1.30)	1.12 (1.05, 1.19)	1.25 (1.16, 1.35)
Sildenafil	50 single dose	75 once daily ^a	16	0.92 (0.85, 0.99)	0.98 (0.92, 1.05)	1.04 (0.98, 1.09)
Sofosbuvir/ velpatasvir	400/100 once daily	10 once daily ^e	24	0.93 (0.88,0.98)	0.95 (0.90, 1.00)	0.96 (0.90,1.03)
Sofosbuvir/velpatas vir/ voxilaprevir	400/100/100 + 100 voxilaprevir ^f once daily	25 once daily ^d	30	0.79 (0.74, 0.84)	0.80 (0.76, 0.85)	0.82 (0.77, 0.87)

CI=Confidence Interval; N=maximum number of participants with data; NA=Not Available; ↔=no change

a. 25 mg, 75 mg, and 150 mg of RPV is 1, 3, and 6 times the recommended dose of RPV in ODEFSEY, respectively.

b. Study conducted with RPV.

c. Comparison based on historic controls.

d. Study conducted with ODEFSEY (FTC/RPV/TAF).

e. Study conducted with FTC/RPV/TDF.

f. Study conducted with additional voxilaprevir 100 mg to achieve voxilaprevir exposures expected in HCV patients.

Table 10Changes in Pharmacokinetic Parameters for TAF in the Presence of the
Coadministered Drug in Healthy Participants

Coadministered Drug	Dose of Coadministered Drug (mg)	TAF (mg)	N	Mean Ratio of Tenofovir Alafenamide Pharmacokinetic Parameters (90% CI); No Effect = 1.00		
					AUC	C _{min}
Cobicistat ^a	150 once daily	8 once daily	12	2.83 (2.20, 3.65)	2.65 (2.29, 3.07)	NA
Ledipasvir/ Sofosbuvir	90/400 once daily	25 once daily ^b	42	1.03 (0.94, 1.14)	1.32 (1.25, 1.40)	NA
Sofosbuvir/ velpatasvir/ voxilaprevir	400/100/100 + 100 voxilaprevir ^c once daily	25 once daily ^b	30	1.32 (1.17, 1.48)	1.52 (1.43,1.61)	NA

CI=Confidence Interval; N=maximum number of participants with data; NA=Not Available

a. Increases TAF exposure via inhibition of intestinal P-glycoprotein.

b. Study conducted with ODEFSEY (FTC/RPV/TAF).

c. Study conducted with additional voxilaprevir 100 mg to achieve voxilaprevir exposures expected in patients with HCV.

		_		Mean Ratio of Coadministered Drug			
Coadministered	Dose/Schedule			Pharmacokinetic Parameters With/Without RPV (90% CI); No Effect = 1.00			
Drug	Coadministered Drug (mg)	RPV (mg)	Ν	C _{max}	AUC	C _{min}	
Acetaminophen	500 single dose	150 once daily ^a	16	0.97 (0.86, 1.10)	0.92 (0.85, 0.99)	NA	
Atorvastatin				1.35 (1.08, 1.68)	1.04 (0.97, 1.12)	0.85 (0.69, 1.03)	
2-hydroxy- atorvastatin	40 once daily	150 once daily ^a	16	1.58 (1.33, 1.87)	1.39 (1.29, 1.50)	1.32 (1.10, 1.58)	
4-hydroxy- atorvastatin				1.28 (1.15, 1.43)	1.23 (1.13, 1.33)	NA	
Chlorzoxazone	500 single dose taken 2 hours after RPV	150 once daily ^a	16	0.98 (0.85, 1.13)	1.03 (0.95, 1.13)	NA	
Digoxin	0.5 single dose	25 once daily ^b	22	1.06 (0.97, 1.17)	0.98 (0.93, 1.04) ^c	NA	
Ethinylestradiol	0.035 once daily	25 once	17	1.17 (1.06, 1.30)	1.14 (1.10, 1.19)	1.09 (1.03, 1.16)	
Norethindrone	1 mg once daily	daily ^b	17	0.94 (0.83, 1.06)	0.89 (0.84, 0.94)	0.99 (0.90, 1.08)	
Ketoconazole	400 once daily	150 once daily ^a	14	0.85 (0.80, 0.90)	0.76 (0.70, 0.82)	0.34 (0.25, 0.46)	
Ledipasvir	90 once daily	25 once daily ^d	41	1.01 (0.97, 1.05)	1.02 (0.97, 1.06)	1.02 (0.98, 1.07)	
Sofosbuvir	400 once daily	25 once	41	0.96 (0.89, 1.04)	1.05 (1.01, 1.09)	NA	
GS-331007 ^f		daily ^d		1.08 (1.05, 1.11)	1.08 (1.06, 1.10)	1.10 (1.07, 1.12)	

Table 11Changes in Pharmacokinetic Parameters for Coadministered Drugs in the
Presence of RPV in Healthy Participants

Coadministered	Dose/Schedule			Mean Ratio of Coadministered Drug Pharmacokinetic Parameters With/Without RPV (90% CI); No Effect = 1.00			
Drug	Coadministered Drug (mg)	RPV (mg)	Ν	C _{max}	AUC	C _{min}	
R(-) methadone	60-100 once daily, individualized dose	25 once daily ^b	13	0.86 (0.78, 0.95)	0.84 (0.74, 0.95)	0.78 (0.67, 0.91)	
S(+) methadone		dany		0.87 (0.78, 0.97)	0.84 (0.74, 0.96)	0.79 (0.67, 0.92)	
Metformin	850 single dose	25 once daily ^b	20	1.02 (0.95, 1.10)	0.97 (0.90,1.06) ^e	NA	
Rifampin		150 once dailyª	16	1.02 (0.93, 1.12)	0.99 (0.92, 1.07)	NA	
25- desacetylrifampin	600 once daily		10	1.00 (0.87, 1.15)	0.91 (0.77, 1.07)	NA	
Simeprevir	150 once daily	25 once daily ^b	21	1.10 (0.97, 1.26)	1.06 (0.94, 1.19)	0.96 (0.83, 1.11)	
Sildenafil <i>N</i> -desmethyl- sildenafil	50 single dose	75 once daily ^a	16	0.93 (0.80, 1.08) 0.90	0.97 (0.87, 1.08) 0.92	NA NA	
Sofosbuvir		25 once	24	(0.80, 1.02) 1.09 (0.95, 1.25)	(0.85, 0.99) ^c 1.16 (1.10, 1.24)	NA	
GS-331007 ^f	400 once daily	daily ^g	24	0.96 (0.90, 1.01)	1.04 (1.00, 1.07)	1.12	
Velpatasvir	100 once daily	25 once daily ^g	24	0.96 (0.85, 1.10)	0.99 (0.88, 1.11)	1.02 (0.91, 1.15)	
Sofosbuvir	400 once daily	25 once daily ^d	30	0.95 (0.86, 1.05)	1.01 (0.97, 1.06)	NA	
GS-331007 ^f				1.02 (0.98, 1.06)	1.04 (1.01, 1.06)	NA	
Velpatasvir	100 once daily	25 once daily ^d	30	1.05 (0.96, 1.16)	1.01 (0.94, 1.07)	1.01 (0.95, 1.09)	
Voxilaprevir	100 + 100 once daily	dally	30	0.96 (0.84, 1.11)	0.94 (0.84, 1.05)	1.02 (0.92, 1.12)	

CI=Confidence Interval; N=maximum number of participants with data; NA=Not Available a. 25 mg, 75 mg, and 150 mg of RPV is 1, 3, and 6 times the recommended dose of RPV in ODEFSEY, respectively. b. Study conducted with RPV.

- c. AUC_(0-last).
- d. Study conducted with ODEFSEY (FTC/RPV/TAF).
- e. N (maximum number of participants with data for $AUC_{(0-\infty)}=15$)
- The predominant circulating nucleoside metabolite of sofosbuvir. f.
- g. Study conducted with FTC/RPV/TDF.

Changes in Pharmacokinetic Parameters for Coadministered Drug in the Table 12 **Presence of TAF in Healthy Participants**

Coadministered Drug	Dose of Coadministered Drug (mg)	TAF (mg)	N	Drug Para	tio of Coadministered Pharmacokinetic Imeters (90% CI); o Effect = 1.00	
				C _{max}	AUC	C _{min}
Midagalana	2.5 single dose, orally	25 once	25 once daily ^b 18	1.02 (0.92, 1.13)	1.13 (1.04, 1.23)	NA
Midazolam ^a	1 single dose, IV	ually		0.99 (0.89, 1.11)	1.08 (1.04, 1.13)	NA
Ledipasvir ^c	90/400 once daily	25 once daily ^c		1.01 (0.97, 1.05)	1.02 (0.97, 1.06)	1.02 (0.98,1.07)
Sofosbuvir ^c			41	0.96 (0.89, 1.04)	1.05 (1.01, 1.09)	NA
GS-331007 ^{c,d}				1.08 (1.05, 1.11)	1.08 (1.06, 1.10)	1.10 (1.07, 1.12)
Norelgestromin	norgestimate 0.180/0.215/0.250 once daily/ethinyl estradiol 0.025 once daily	25 once daily ^e	29	1.17 (1.07,1.26)	1.12 (1.07, 1.17)	1.16 (1.08,1.24)
Norgestrel				1.10 (1.02, 1.18)	1.09 (1.01, 1.18)	1.11 (1.03,1.20)
Ethinyl estradiol				1.22 (1.15, 1.29)	1.11 (1.07, 1.16)	1.02 (0.93,1.12)
Sofosbuvir	400 once daily 100 once daily 100 + 100 once daily	25 once daily ^c		0.95 (0.86, 1.05)	1.01 (0.97, 1.06)	NA
GS-331007 ^d			30	1.02 (0.98, 1.06)	1.04 (1.01, 1.06)	NA
Velpatasvir			30	1.05 (0.96, 1.16)	1.01 (0.94, 1.07)	1.01 (0.95,1.09)
Voxilaprevir				0.96 (0.84, 1.11)	0.94 (0.84, 1.05)	1.02 (0.92,1.12)

CI=Confidence Interval; N=maximum number of participants with data; NA=Not Available

a. A sensitive CYP3A4 substrate.

b. Study conducted with TAF.

c. Study conducted with ODEFSEY (FTC/RPV/TAF).
d. The predominant circulating nucleoside metabolite of sofosbuvir.

e. Study conducted with FTC/TAF.

12.4 Microbiology

Mechanism of Action

Emtricitabine: FTC, a synthetic nucleoside analog of cytidine, is phosphorylated by cellular enzymes to form emtricitabine 5'-triphosphate. Emtricitabine 5'-triphosphate inhibits the activity of the HIV-1 reverse transcriptase (RT) by competing with the natural substrate deoxycytidine 5'-triphosphate and by being incorporated into nascent viral DNA which results in chain termination. Emtricitabine 5'-triphosphate is a weak inhibitor of mammalian DNA polymerases α , β , \mathcal{E} , and mitochondrial DNA polymerase γ .

Rilpivirine: RPV is a diarylpyrimidine non-nucleoside reverse transcriptase inhibitor of HIV-1 and inhibits HIV-1 replication by non-competitive inhibition of HIV-1 RT. RPV does not inhibit the human cellular DNA polymerases α , β , and mitochondrial DNA polymerase γ .

Tenofovir Alafenamide: TAF is a phosphonamidate prodrug of tenofovir (2'-deoxyadenosine monophosphate analog). Plasma exposure to TAF allows for permeation into cells and then TAF is intracellularly converted to tenofovir through hydrolysis by cathepsin A. Tenofovir is subsequently phosphorylated by cellular kinases to the active metabolite tenofovir diphosphate. Tenofovir diphosphate inhibits HIV-1 replication through incorporation into viral DNA by the HIV reverse transcriptase, which results in DNA chain termination.

Tenofovir has activity against human immunodeficiency virus (HIV-1). Cell culture studies have shown that both tenofovir and FTC can be fully phosphorylated when combined in cells. Tenofovir diphosphate is a weak inhibitor of mammalian DNA polymerases that include mitochondrial DNA polymerase γ and there is no evidence of toxicity to mitochondria cell culture.

Antiviral Activity in Cell Culture

Emtricitabine, Rilpivirine, and Tenofovir Alafenamide: The combinations of FTC, RPV, and TAF were not antagonistic with each other in cell culture combination antiviral activity assays. In addition, FTC, RPV, and TAF were not antagonistic with a panel of representatives from the major classes of approved anti-HIV agents (NNRTIs, NRTIs, INSTIs, and PIs).

Emtricitabine: The antiviral activity of FTC against laboratory and clinical isolates of HIV-1 was assessed in T lymphoblastoid cell lines, the MAGI-CCR5 cell line, and primary peripheral blood mononuclear cells (PBMCs). The EC₅₀ values for FTC were in the range of 1.3–640 nM. FTC displayed antiviral activity in cell culture against HIV-1 clades A, B, C, D, E, F, and G (EC₅₀ values ranged from 7–75 nM) and showed strain-specific activity against HIV-2 (EC₅₀ values ranged from 7–1500 nM).

Rilpivirine: RPV exhibited activity against laboratory strains of wild-type HIV-1 in an acutely infected T-cell line with a median EC_{50} value for HIV-1_{IIIB} of 0.73 nM. RPV demonstrated limited activity in cell culture against HIV-2 with a median EC_{50} value of 5220 nM (range 2510–10,830 nM). RPV demonstrated antiviral activity against a broad panel of HIV-1 group M (subtype A, B, C, D, F, G, H) primary isolates with EC_{50} values ranging from 0.07–

1.01 nM and was less active against group O primary isolates with EC_{50} values ranging from 2.88–8.45 nM.

Tenofovir Alafenamide: The antiviral activity of TAF against laboratory and clinical isolates of HIV-1 subtype B was assessed in lymphoblastoid cell lines, PBMCs, primary monocyte/macrophage cells and CD4-T lymphocytes. The EC₅₀ values for TAF ranged from 2.0–14.7 nM.

TAF displayed antiviral activity in cell culture against all HIV-1 groups (M, N, O), including sub-types A, B, C, D, E, F, and G (EC₅₀ values ranged from 0.10–12.0 nM) and strain specific activity against HIV-2 (EC₅₀ values ranged from 0.91–2.63 nM).

Resistance

In Cell Culture

Emtricitabine: HIV-1 isolates with reduced susceptibility to FTC were selected in cell culture. Reduced susceptibility to FTC was associated with M184V or I substitutions in HIV-1 RT.

Rilpivirine: RPV-resistant strains were selected in cell culture starting from wild-type HIV-1 of different origins and subtypes as well as NNRTI-resistant HIV-1. The frequently observed amino acid substitutions that emerged and conferred decreased phenotypic susceptibility to RPV included: L100I, K101E, V106I and A, V108I, E138K and G, Q, R, V179F and I, Y181C and I, V189I, G190E, H221Y, F227C, and M230I and L.

Tenofovir Alafenamide: HIV-1 isolates with reduced susceptibility to TAF were selected in cell culture. HIV-1 isolates selected by TAF expressed a K65R substitution in HIV-1 RT, sometimes in the presence of S68N or L429I substitutions; in addition, a K70E substitution in HIV-1 RT was observed.

In Clinical Trials

In Participants With HIV-1 and No Antiretroviral Treatment History

Emtricitabine and Tenofovir Alafenamide: The resistance profile of ODEFSEY for the treatment of HIV-1 is based on studies of FTC+TAF with EVG+COBI in the treatment of HIV-1. In a pooled analysis of antiretroviral-naïve participants, genotyping was performed on plasma HIV-1 isolates from all participants with HIV-1 RNA greater than 400 copies per mL at confirmed virologic failure, at Week 48, or at time of early study drug discontinuation. Genotypic resistance developed in 7 of 14 evaluable participants. The resistance–associated substitutions that emerged were M184V/I (N=7) and K65R (N=1). Three participants had virus with emergent R, H, or E at the polymorphic Q207 residue in reverse transcriptase.

Rilpivirine: In the Week 96 pooled resistance analysis for adult participants receiving RPV or efavirenz in combination with FTC/TDF, the emergence of resistance was greater among participants' viruses in the RPV+FTC/TDF arm compared to the

efavirenz+FTC/TDF arm and was dependent on baseline viral load. In the Week 96 resistance analysis, 14% (77/550) of the participants in the RPV+FTC/TDF arm and 8% (43/546) of the participants in the efavirenz+FTC/TDF arm qualified for resistance analysis; 61% (47/77) of the participants who qualified for resistance analysis (resistance-analysis participants) in the RPV+FTC/TDF arm had virus with genotypic and/or phenotypic resistance to RPV compared to 42% (18/43) of the resistance-analysis participants in the efavirenz+FTC/TDF arm who had genotypic and/or phenotypic resistance to efavirenz. Moreover, genotypic and/or phenotypic resistance to efavirenz. Moreover, genotypic and/or phenotypic resistance to efavirenz from 57% (44/77) of the resistance-analysis participants in the RPV arm compared to 26% (11/43) in the efavirenz arm.

Emerging NNRTI substitutions in the RPV resistance analysis of participants' viruses included V90I, K101E/P/T, E138K/A/Q/G, V179I/L, Y181C/I, V189I, H221Y, F227C/L, and M230L, which were associated with an RPV phenotypic fold change range of 2.6–621. The E138K substitution emerged most frequently during RPV treatment, commonly in combination with the M184I substitution. The emtricitabine and lamivudine resistance-associated substitutions M184I or V and NRTI resistance-associated substitutions (A62V, K65R/N, D67N/G, K70E, Y115F, K219E/R) emerged more frequently in the RPV resistance-analysis participants than in efavirenz resistance-analysis participants.

NNRTI- and NRTI-resistance substitutions emerged less frequently in the resistance analysis of viruses from participants with baseline viral loads of less than or equal to 100,000 copies/mL compared to viruses from participants with baseline viral loads of greater than 100,000 copies/mL: 23% (10/44) compared to 77% (34/44) of NNRTI-resistance substitutions and 20% (9/44) compared to 80% (35/44) of NRTI-resistance substitutions. This difference was also observed for the individual emtricitabine/lamivudine and tenofovir resistance substitutions: 22% (9/41) compared to 78% (32/41) for M184I/V and 0% (0/8) compared to 100% (8/8) for K65R/N. Additionally, NNRTI and/or NRTI-resistance substitutions emerged less frequently in the resistance analysis of the viruses from participants with baseline CD4+ cell counts greater than or equal to 200 cells/mm³ compared to the viruses from participants with baseline CD4+ cell counts less than 200 cells/mm³: 32% (14/44) compared to 68% (30/44) of NNRTI-resistance substitutions and 27% (12/44) compared to 73% (32/44) of NRTI-resistance substitutions.

In Virologically-Suppressed Participants

Emtricitabine and Tenofovir Alafenamide: One participant was identified with emergent resistance to FTC or TAF (M184M/I) out of 4 virologic failure participants in a clinical study of virologically-suppressed participants who switched from a regimen containing FTC+TDF to FTC+TAF with EVG+COBI (N=799).

Rilpivirine: Through Week 48, 4 participants who switched their protease inhibitorbased regimen to FTC/RPV/TDF (4 of 469 participants, 0.9%) and 1 participant who maintained their regimen (1 of 159 participants, 0.6%) developed genotypic and/or phenotypic resistance to a study drug. All 4 of the participants who had resistance emergence on FTC/RPV/TDF had evidence of FTC resistance and 3 of the participants had evidence of RPV resistance.

ODEFSEY: Through Week 48, in participants who switched to ODEFSEY from FTC/RPV/TDF or EFV/FTC/TDF (Trials 1216 (N=316) and 1160 (N=438), respectively), of seven participants who developed virologic failure, three participants had detectable NNRTI and/or NRTI resistance substitutions at virologic failure that were pre-existing in the baseline sample by proviral DNA sequencing; one of these participants resuppressed while maintaining ODEFSEY.

Cross-Resistance

Emtricitabine: FTC-resistant viruses with the M184V/I substitution were cross-resistant to lamivudine, but retained sensitivity to didanosine, stavudine, tenofovir, and zidovudine.

Viruses harboring substitutions conferring reduced susceptibility to stavudine and zidovudine—thymidine analog substitutions (M41L, D67N, K70R, L210W, T215Y/F, K219Q/E), or didanosine (L74V) remained sensitive to FTC. HIV-1 containing the K103N substitution or other substitutions associated with resistance to NNRTIs was susceptible to FTC.

Rilpivirine: Considering all of the available cell culture and clinical data, any of the following amino acid substitutions, when present at baseline, are likely to decrease the antiviral activity of RPV: K101E, K101P, E138A, E138G, E138K, E138R, E138Q, V179L, Y181C, Y181I, Y181V, Y188L, H221Y, F227C, M230I, M230L, and the combination of L100I+K103N.

Cross-resistance in site-directed mutant virus has been observed among NNRTIs. The single NNRTI substitutions K101P, Y181I, and Y181V conferred 52 times, 15 times, and 12 times decreased susceptibility to RPV, respectively. The combination of E138K and M184I showed 6.7 times reduced susceptibility to RPV compared to 2.8 times for E138K alone. The K103N substitution did not show reduced susceptibility to RPV by itself. However, the combination of L100I and K103N resulted in a 7 times reduced susceptibility to RPV. In another study, the Y188L substitution resulted in a reduced susceptibility to RPV of 9 times for clinical isolates and 6 times for site-directed mutants. Combinations of 2 or 3 NNRTI resistance-associated substitutions gave decreased susceptibility to RPV (fold change range of 3.7–554) in 38% and 66% of mutants, respectively.

Cross-resistance to efavirenz, etravirine, and/or nevirapine is likely after virologic failure and development of RPV resistance.

Tenofovir Alafenamide: Tenofovir resistance substitutions K65R and K70E result in reduced susceptibility to abacavir, didanosine, emtricitabine, lamivudine, and tenofovir.

HIV-1 with multiple thymidine analog substitutions (M41L, D67N, K70R, L210W, T215F/Y, K219Q/E/N/R), or multinucleoside resistant HIV-1 with a T69S double insertion mutation or

with a Q151M substitution complex including K65R showed reduced susceptibility to TAF in cell culture.

13 NONCLINICAL TOXICOLOGY

13.1 Carcinogenesis, Mutagenesis, Impairment of Fertility

Emtricitabine: In long-term carcinogenicity studies of FTC, no drug-related increases in tumor incidence were found in mice at doses up to 750 mg per kg per day (23 times the human systemic exposure at the recommended dose of 200 mg per day in ODEFSEY) or in rats at doses up to 600 mg per kg per day (28 times the human systemic exposure at the recommended dose in ODEFSEY).

FTC was not genotoxic in the reverse mutation bacterial test (Ames test), mouse lymphoma or mouse micronucleus assays.

FTC did not affect fertility in male rats at approximately 140 times or in male and female mice at approximately 60 times higher exposures (AUC) than in humans given the recommended 200 mg daily dose in ODEFSEY. Fertility was normal in the offspring of mice exposed daily from before birth (in utero) through sexual maturity at daily exposures (AUC) of approximately 60 times higher than human exposures at the recommended 200 mg daily dose in ODEFSEY.

Rilpivirine: RPV was evaluated for carcinogenic potential by oral gavage administration to mice and rats up to 104 weeks. Daily doses of 20, 60, and 160 mg per kg per day were administered to mice and doses of 40, 200, 500, and 1500 mg per kg per day were administered to rats. In rats, there were no drug-related neoplasms. In mice, RPV was positive for hepatocellular neoplasms in both males and females. The observed hepatocellular findings in mice may be rodent-specific. At the lowest tested doses in the carcinogenicity studies, the systemic exposures (based on AUC) to RPV were 21 times (mice) and 3 times (rats) relative to those observed in humans at the recommended dose (25 mg once daily) in ODEFSEY.

RPV has tested negative in the absence and presence of a metabolic activation system, in the in vitro Ames reverse mutation assay and in vitro clastogenicity mouse lymphoma assay. RPV did not induce chromosomal damage in the in vivo micronucleus test in mice.

In a study conducted in rats, there were no effects on mating or fertility with RPV up to 400 mg per kg per day, a dose of RPV that showed maternal toxicity. This dose is associated with an exposure that is approximately 40 times higher than the exposure in humans at the recommended dose of 25 mg once daily in ODEFSEY.

Tenofovir Alafenamide: Since TAF is rapidly converted to tenofovir and a lower tenofovir exposure in rats and mice was observed after TAF administration compared to TDF administration, carcinogenicity studies were conducted only with TDF. Long-term oral carcinogenicity studies of TDF in mice and rats were carried out at exposures up to approximately 10 times (mice) and 4 times (rats) those observed in humans at the

recommended dose of TDF (300 mg) for HIV-1 infection. The tenofovir exposure in these studies was approximately 167 times (mice) and 55 times (rat) those observed in humans after administration of the daily recommended dose of ODEFSEY. At the high dose in female mice, liver adenomas were increased at tenofovir exposures approximately 10 times (300 mg TDF) and 167 times (ODEFSEY) the exposure observed in humans. In rats, the study was negative for carcinogenic findings.

TAF was not genotoxic in the reverse mutation bacterial test (Ames test), mouse lymphoma or rat micronucleus assays.

There were no effects on fertility, mating performance or early embryonic development when TAF was administered to male rats at a dose equivalent to 62 times the human dose based on body surface area comparisons for 28 days prior to mating and to female rats for 14 days prior to mating through Day 7 of gestation.

13.2 Animal Toxicology and/or Pharmacology

Minimal to slight infiltration of mononuclear cells in the posterior uvea was observed in dogs with similar severity after three- and nine-month administration of TAF; reversibility was seen after a three-month recovery period. No eye toxicity was observed in the dog at systemic exposures of 5 (TAF) and 15 (tenofovir) times the exposure seen in humans at the recommended daily TAF dose in ODEFSEY.

14 CLINICAL STUDIES

14.1 Clinical Trial Results in HIV-1 Virologically-Suppressed Subjects Who Switched to ODEFSEY

In Trial 1216, the efficacy and safety of switching from emtricitabine/rilpivirine/tenofovir disoproxil fumarate (FTC/RPV/TDF) to ODEFSEY were evaluated in a randomized, doubleblind study of virologically-suppressed adults with HIV-1. Participants were suppressed (HIV-1 RNA <50 copies/mL) on their baseline regimen of FTC/RPV/TDF for at least 6 months and had no documented resistance mutations to FTC, TAF, or RPV prior to study entry. Participants were randomized in a 1:1 ratio to either switch to ODEFSEY (N=316) once daily or stay on FTC/RPV/TDF (N=314) once daily. Participants had a mean age of 45 years (range: 23–72), 90% were male, 75% were White, and 19% were Black. The mean baseline CD4+ cell count was 709 cells/mm³ (range: 104–2527).

In Trial 1160, the efficacy and safety of switching from efavirenz/emtricitabine/tenofovir disoproxil fumarate (EFV/FTC/TDF) to ODEFSEY were evaluated in a randomized, doubleblind study of virologically-suppressed adults with HIV-1. Participants were stably suppressed (HIV-1 RNA <50 copies/mL) on their baseline regimen of EFV/FTC/TDF for at least 6 months and had no documented resistance mutations to FTC, TAF, or RPV prior to study entry. Participants were randomized in a 1:1 ratio to either switch to ODEFSEY (N=438) once daily or stay on EFV/FTC/TDF (N=437) once daily. Participants had a mean age of 48 years (range: 19–76), 87% were male, 67% were White, and 27% were Black. The mean baseline CD4+ cell count was 700 cells/mm³ (range: 140–1862).

Treatment outcomes of Trials 1216 and 1160 are presented in Table 13.

	Study 1216		Study 1160	
	ODEFSEY (N=316)	FTC/RPV/TDF (N=313) ^b	ODEFSEY (N=438)	EFV/FTC/TDF (N=437)
HIV-1 RNA <50 copies/mL	94%	94%	90%	92%
HIV-1 RNA ≥50 copies/mL ^c	1%	0%	1%	1%
No Virologic Data at Week 48 Window	6%	6%	9%	7%
Discontinued Study Drug Due to AE or Death and Last Available HIV-1 RNA <50 copies/mL	2%	1%	3%	1%
Discontinued Study Drug Due to Other Reasons and Last Available HIV-1 RNA <50 copies/mL ^d	4%	4%	5%	5%
Missing Data During Window but on Study Drug	<1%	1%	1%	1%

Table 13Virologic Outcomes of Trials 1216 and 1160 at Week 48ª in Virologically-
Suppressed Participants who Switched to ODEFSEY

a. Week 48 window was between Day 295 and 378 (inclusive).

b. One subject who was not on FTC/RPV/TDF prior to screening was excluded from the efficacy analysis.

c. Included participants who had HIV-1 RNA ≥50 copies/mL in the Week 48 window; participants who discontinued early due to lack or loss of efficacy; participants who discontinued for reasons other than lack or loss of efficacy and at the time of discontinuation had a viral value of ≥50 copies/mL.

d. Includes participants who discontinued for reasons other than an AE, death, or lack or loss of efficacy; e.g., withdrew consent, loss to follow-up, etc.

14.2 Clinical Trial Results for Adult Participants with no Antiretroviral Treatment History and Adults with Renal Impairment for Components of ODEFSEY

The efficacy of RPV, FTC, and TAF in the treatment of HIV-1 infection in adults as initial therapy in those with no antiretroviral treatment history [see Indications and Usage (1)] was established in trials of:

- RPV+FTC/TDF in adults with HIV-1 as initial therapy in those with no antiretroviral treatment history (n=550). The virologic response rate (i.e., HIV-1 RNA less than 50 copies per mL) was 77% at Week 96. The virologic response rate at 96 weeks was 83% in participants with baseline HIV-1 RNA less than or equal to 100,000 copies per mL and 71% in participants with baseline HIV-1 RNA greater than 100,000 copies per mL. Further, the virologic response rate at 96 weeks among participants with baseline CD4+ cell counts less than 200 and greater than or equal to 200 cells/mm³ were 68% and 82%, respectively.
- FTC+TAF with EVG+COBI in adults with HIV-1 as initial therapy in those with no antiretroviral treatment history (n=866). The virologic response rate (i.e., HIV-1 RNA less than 50 copies per mL) was 92% at Week 48.

In the clinical trial of 248 adults with HIV-1 and estimated creatinine clearance greater than 30 mL per minute but less than 70 mL per minute, 95% (235/248) of the combined populations of treatment-naïve (N=6) begun on FTC+TAF with EVG+COBI and those previously virologically-suppressed on other regimens (N=242) and switched to FTC+TAF with EVG +COBI had HIV-1 RNA levels less than 50 copies per mL at Week 24.

14.3 Clinical Trial Results for Pediatric Participants Aged 6 to Less than 18 Years Old for Components of ODEFSEY

The efficacy of RPV, FTC, and TAF in the treatment of HIV-1 infection in pediatric patients aged 6 to less than 18 years old and greater than 25 kg as initial therapy in those with no antiretroviral treatment history and to replace a stable antiretroviral regimen in those who are virologically-suppressed [see Indications and Usage (1)] was established in trials of pediatric participants with HIV-1 aged 6 to less than 18 years with:

- RPV in combination with other antiretroviral agents in 36 treatment-naïve adolescents with HIV-1 weighing at least 32 kg. The majority of participants (24/36) received RPV in combination with FTC and TDF. Of these 24 participants, 20 had a baseline HIV-1 RNA less than or equal to 100,000 copies per mL. The virologic response rate in these 20 participants (i.e., HIV-1 RNA less than 50 copies per mL) was 80% (16/20) at 48 weeks.
- RPV in combination with other antiretroviral agents (two NRTIs) in 18 treatmentnaïve pediatric participants with HIV-1 weighing at least 17 kg (median [range]: 25 kg [17-51 kg]). The virologic response rate (i.e., HIV-1 RNA less than 50 copies per mL) was 72% (13/18) at 48 weeks.
- RPV in combination with other antiretrovirals in 26 virologically-suppressed pediatric participants with HIV-1 less than 12 years old weighing at least 16 kg (N=26) at 48week.

- FTC+TAF with EVG+COBI in 50 treatment-naïve adolescents with HIV-1 aged 12 to less than 18 years weighing at least 35 kg. The virologic response rate (i.e., HIV-1 RNA less than 50 copies per mL) was 92% (46/50) at 48 weeks.
- FTC+TAF with EVG+COBI in 52 virologically-suppressed pediatric participants with HIV-1 aged 6 to less than 12 years weighing at least 25 kg. The virologic response rate (i.e., HIV-1 RNA less than 50 copies per mL) was 98% (51/52) at 48 weeks.

16 HOW SUPPLIED/STORAGE AND HANDLING

ODEFSEY tablets are gray, capsule-shaped, and film coated with "GSI" debossed on one side and "255" on the other side. Each bottle contains 30 tablets (NDC 61958-2101-1), a silica gel desiccant, and a polyester coil, and is closed with a child-resistant closure.

Store below 30°C (86°F).

- Keep container tightly closed.
- Dispense only in original container.

17 PATIENT COUNSELING INFORMATION

Advise the patient to read the FDA-approved patient labeling (Patient Information).

Post-treatment Acute Exacerbation of Hepatitis B in Patients with HBV Coinfection

Severe acute exacerbations of hepatitis B have been reported in patients with HBV and HIV-1 who have discontinued products containing FTC and/or TDF, and may likewise occur with discontinuation of ODEFSEY [see Warnings and Precautions (5.1)]. Advise the patient to not discontinue ODEFSEY without first informing their healthcare provider.

Severe Skin Reactions and Hypersensitivity

Inform patients that skin reactions ranging from mild to severe, including Drug Reaction with Eosinophilia and Systemic Symptoms (DRESS), have been reported with RPV-containing products. Instruct patients to immediately stop taking ODEFSEY and seek medical attention if they develop a rash associated with any of the following symptoms: fever, blisters, mucosal involvement, eye inflammation (conjunctivitis), severe allergic reaction causing swelling of the face, eyes, lips, mouth, tongue or throat which may lead to difficulty swallowing or breathing, and any signs and symptoms of liver problems, as they may be a sign of a more serious reaction. Patients should understand that if severe rash occurs, they will be closely monitored, laboratory tests will be performed and appropriate therapy will be initiated [see Warnings and Precautions (5.2)].

Hepatotoxicity

Inform patients that hepatotoxicity has been reported with RPV, therefore, it is important to inform the healthcare professional if patients have underlying hepatitis B or C or elevations in liver-associated tests prior to treatment [see Dosage and Administration (2.1) and Warnings and Precautions (5.3)].

Depressive Disorders

Inform patients that depressive disorders (depressed mood, depression, dysphoria, major depression, mood altered, negative thoughts, suicide attempt, suicidal ideation) have been reported with RPV. Inform patients to seek immediate medical evaluation if they experience depressive symptoms [see Warnings and Precautions (5.4)].

New Onset or Worsening Renal Impairment

Advise patients to avoid taking ODEFSEY with concurrent or recent use of nephrotoxic agents. Postmarketing cases of renal impairment, including acute renal failure, have been reported [see Warnings and Precautions (5.5)].

Drug Interactions

ODEFSEY may interact with many drugs and is not recommended to be coadministered with numerous drugs. Advise patients to report to their healthcare provider the use of any other prescription or nonprescription medication or herbal products, including St. John's wort [see Contraindications (4), Warnings and Precautions (5.6) and Drug Interactions (7)].

Lactic Acidosis and Severe Hepatomegaly

Lactic acidosis and severe hepatomegaly with steatosis, including fatal cases, have been reported with use of drugs similar to ODEFSEY. Advise patients to stop taking ODEFSEY if they develop clinical symptoms suggestive of lactic acidosis or pronounced hepatotoxicity [see Warnings and Precautions (5.7)].

Immune Reconstitution Syndrome

Advise patients to inform their healthcare provider immediately of any symptoms of infection, as in some patients with advanced HIV infection (AIDS), signs and symptoms of inflammation from previous infections may occur soon after anti-HIV treatment is started [see Warnings and Precautions (5.8)].

Missed Dosage

Inform patients that it is important to take ODEFSEY on a regular dosing schedule with a meal and to avoid missing doses, as it can result in development of resistance [see Dosage and Administration (2.2)].

Pregnancy Registry

Inform patients that there is an antiretroviral pregnancy registry to monitor fetal outcomes in those exposed to ODEFSEY during pregnancy [see Use in Specific Populations (8.1)].

Lactation

Instruct patients with HIV-1 that the potential risks of breastfeeding include: (1) HIV-1 transmission to infants without HIV-1, (2) developing viral resistance in infants with HIV-1, and (3) adverse reactions in a breastfed infant similar to those seen in adults [see Use in Specific Populations (8.2)].

ODEFSEY is a trademark of Gilead Sciences, Inc., or its related companies. All other trademarks referenced herein are the property of their respective owners.

Patient Information ODEFSEY[®] (oh-DEF-see) (emtricitabine, rilpivirine and tenofovir alafenamide) tablets

Important: Ask your healthcare provider or pharmacist about medicines that should not be taken with ODEFSEY. For more information, see "What should I tell my healthcare provider before taking ODEFSEY?"

What is the most important information I should know about ODEFSEY?

ODEFSEY can cause serious side effects, including:

- Worsening of hepatitis B virus (HBV) infection. Your healthcare provider will test you for HBV before or when you start treatment with ODEFSEY. If you have HBV and take ODEFSEY, your HBV may get worse (flare-up) if you stop taking ODEFSEY. A "flare-up" is when your HBV suddenly returns in a worse way than before.
 - Do not run out of ODEFSEY. Refill your prescription or talk to your healthcare provider before your ODEFSEY is all gone.
 - Do not stop taking ODEFSEY without first talking to your healthcare provider.
 - If you stop taking ODEFSEY, your healthcare provider will need to check your health often and do blood tests regularly for several months to check your liver, and may give you a medicine to treat hepatitis B. Tell your healthcare provider about any new or unusual symptoms you may have after you stop taking ODEFSEY.

For more information about side effects, see "What are the possible side effects of ODEFSEY?"

What is ODEFSEY?

ODEFSEY is a prescription medicine that is used to treat human immunodeficiency virus-1 (HIV-1) infection in adults and children who weigh at least 55 pounds (25 kg):

- who have not received HIV-1 medicines in the past and who have an amount of HIV-1 in their blood (this is called "viral load") that is no more than 100,000 copies/mL, **or**
- to replace their current HIV-1 medicines for people whose healthcare provider determines that they meet certain requirements.

HIV-1 is the virus that causes Acquired Immune Deficiency Syndrome (AIDS).

ODEFSEY contains the prescription medicines emtricitabine, rilpivirine and tenofovir alafenamide.

It is not known if ODEFSEY is safe and effective in children who weigh less than 55 pounds (25 kg).

Who should not take ODEFSEY?

Do not take ODEFSEY if you also take a medicine that contains:

- carbamazepine
- dexamethasone
- dexlansoprazole
- esomeprazole
- lansoprazole
- omeprazole
- oxcarbazepine
- pantoprazole sodium

- phenobarbital
- phenytoin
- rabeprazole
- rifampin
- rifapentine
- St. John's wort (*Hypericum perforatum*) or a product that contains St. John's wort
- What should I tell my healthcare provider before taking ODEFSEY? Before taking ODEFSEY, tell your healthcare provider about all of your medical conditions, including if you:
- have liver problems, including HBV or hepatitis C virus

- have kidney problems
- have a history of depression or suicidal thoughts
- are pregnant or plan to become pregnant. It is not known if ODEFSEY can harm your unborn baby. Tell your healthcare provider if you become pregnant during treatment with ODEFSEY.

Pregnancy Registry: There is a pregnancy registry for those who take ODEFSEY during pregnancy. The purpose of this registry is to collect information about the health of you and your baby. Talk with your healthcare provider about how you can take part in this registry.

- are breastfeeding or plan to breastfeed.
 - Two of the medicines in ODEFSEY can pass to your baby in your breast milk. It is not known if the other medicine in ODEFSEY can pass into your breast milk.
 - Talk to your healthcare provider about the following risks of breastfeeding during treatment with ODEFSEY:
 - The HIV-1 virus may pass to your baby if your baby does not have HIV-1.
 - The HIV-1 virus may become harder to treat if your baby has HIV-1.
 - Your baby may get side effects from ODEFSEY.

Tell your healthcare provider about all the medicines you take, including prescription and over-thecounter medicines, vitamins, and herbal supplements.

Some medicines may interact with ODEFSEY. Keep a list of your medicines and show it to your healthcare provider and pharmacist when you get a new medicine.

- You can ask your healthcare provider or pharmacist for a list of medicines that interact with ODEFSEY.
- **Do not start a new medicine without telling your healthcare provider.** Your healthcare provider can tell you if it is safe to take ODEFSEY with other medicines.

How should I take ODEFSEY?

- Take ODEFSEY exactly as your healthcare provider tells you to take it. ODEFSEY is taken by itself (not with other HIV-1 medicines) to treat HIV-1 infection.
- Take ODEFSEY 1 time each day with a meal.
- If you are on dialysis, take your daily dose of ODEFSEY following dialysis.
- Do not change your dose or stop taking ODEFSEY without first talking with your healthcare provider. Stay under a healthcare provider's care during treatment with ODEFSEY.
- Do not miss a dose of ODEFSEY.
- When your ODEFSEY supply starts to run low, get more from your healthcare provider or pharmacy. This is very important because the amount of virus in your blood may increase if the medicine is stopped for even a short time. The virus may develop resistance to ODEFSEY and become harder to treat.
- If you take too much ODEFSEY, call your healthcare provider or go to the nearest hospital emergency room right away.

What are the possible side effects of ODEFSEY?

ODEFSEY may cause serious side effects, including:

- See "What is the most important information I should know about ODEFSEY?"
- Severe skin rash and allergic reactions. Skin rash is a common side effect of ODEFSEY. Rash can be serious. Call your healthcare provider right away if you get a rash. In some cases, rash and allergic reaction may need to be treated in a hospital.

If you get a rash with any of the following symptoms, stop taking ODEFSEY and call your healthcare provider or get medical help right away:

- fever
- skin blisters

- swelling of the face, lips, mouth, or throat
- ers
- trouble breathing or swallowing

mouth sores

- pain on the right side of the stomach (abdominal) area
- redness or swelling of the eyes (conjunctivitis)
- dark "tea colored" urine
- **Change in liver enzymes.** People with a history of hepatitis B or C virus or who have certain liver enzyme changes may have an increased risk of developing new or worsening liver problems during treatment with ODEFSEY. Liver problems can also happen during treatment with ODEFSEY in people without a history of liver disease. Your healthcare provider may need to do tests to check your liver enzymes before and during treatment with ODEFSEY.
- Depression or mood changes. Tell your healthcare provider right away if you have any of the following symptoms:
 - feel sad or hopeless
 - feel anxious or restless
 - have thoughts of hurting yourself (suicide) or have tried to hurt yourself
- New or worse kidney problems, including kidney failure. Your healthcare provider should do blood and urine tests to check your kidneys before you start and during treatment with ODEFSEY. Your healthcare provider may tell you to stop taking ODEFSEY if you develop new or worse kidney problems.
- Too much lactic acid in your blood (lactic acidosis). Too much lactic acid is a serious but rare medical emergency that can lead to death. Tell your healthcare provider right away if you get these symptoms: weakness or being more tired than usual, unusual muscle pain, being short of breath or fast breathing, stomach pain with nausea and vomiting, cold or blue hands and feet, feel dizzy or lightheaded, or a fast or abnormal heartbeat.
- Severe liver problems. In rare cases, severe liver problems can happen that can lead to death. Tell your healthcare provider right away if you get these symptoms: skin or the white part of your eyes turns yellow, dark "tea-colored" urine, light-colored stools, loss of appetite for several days or longer, nausea, or stomach-area pain.
- Changes in your immune system (Immune Reconstitution Syndrome) can happen when you start taking HIV-1 medicines. Your immune system may get stronger and begin to fight infections that have been hidden in your body for a long time. Tell your healthcare provider right away if you start having any new symptoms after starting your HIV-1 medicine.

The most common side effects of ODEFSEY are headache and problems sleeping.

These are not all of the possible side effects of ODEFSEY.

Call your doctor for medical advice about side effects. You may report side effects to FDA at 1-800-FDA-1088.

How should I store ODEFSEY?

- Store ODEFSEY below 86°F (30°C).
- Keep ODEFSEY in its original container.
- Keep the container tightly closed.

Keep ODEFSEY and all medicines out of the reach of children.

General information about the safe and effective use of ODEFSEY.

Medicines are sometimes prescribed for purposes other than those listed in a Patient Information leaflet. Do not use ODEFSEY for a condition for which it was not prescribed. Do not give ODEFSEY to other people, even if they have the same symptoms you have. It may harm them. You can ask your healthcare provider or pharmacist for information about ODEFSEY that is written for health professionals.

What are the ingredients in ODEFSEY?

Active ingredients: emtricitabine, rilpivirine, and tenofovir alafenamide.

Inactive ingredients: croscarmellose sodium, lactose monohydrate, magnesium stearate, microcrystalline cellulose, polysorbate 20, and povidone. The tablet film coating contains iron oxide black, polyethylene glycol, polyvinyl alcohol, talc, and titanium dioxide.

Manufactured and distributed by: Gilead Sciences, Inc. Foster City, CA 94404

ODEFSEY is a trademark of Gilead Sciences, Inc., or its related companies.

© 2025 Gilead Sciences, Inc. All rights reserved. 208351-GS-007

For more information, call 1-800-445-3235 or go to www.ODEFSEY.com.

This Patient Information has been approved by the U.S. Food and Drug Administration

Revised: 02/2025